Ludwig von Auer (Universität Trier)

October 2023

Introductory Topics I: Algebra and Equations

- Some Basic Concepts and Rules
- How to Solve Simple Equations
- Equations With Two Variables and With Parameters
- Quadratic Equations
- Linear Equations in Two Unknowns
- Nonlinear Equations
- Introductory Topics II: Miscellaneous
 - Summation Notation
 - Essentials of Set Theory
- 3 Functions of One Variable
 - Basic Definitions
 - Graphs of Functions
 - Linear Functions
 - Quadratic Functions
 - Polynomials

- Power Functions
- Exponential Functions
- Logarithmic Functions
- Shifting Graphs
- Computing With Functions
- Inverse Functions

4 Differentiation

- Slopes of Curves
- Tangents and Derivatives
- Rules for Differentiation
- Higher-Order Derivatives
- Derivative of the Exponential Function
- Derivative of the Natural Logarithmic Function

5 Single-Variable Optimization

- Introduction
- Simple Tests for Extreme Points

- The Extreme Value Theorem
- Local Extreme Points
- Inflection Points
- 6 Function of Many Variables
 - Functions of Two Variables
 - Partial Derivatives with Two Variables
 - Geometric Representation
 - A Simple Chain Rule
- 🕜 Multivariable Optimization
 - Introduction
 - Local Extreme Points
 - Global Extreme Points
- 8 Constrained Optimization
 - Introduction
 - The Lagrange Multiplier Method
 - Interpretation of the Lagrange Multiplier

Several Solution Candidates

More Than One Constraint

Ø Matrix Algebra

- Basic Concepts
- Computing with Matrices
- Rank of a Matrix
- Definite and Semidefinite Matrices
- Differentiation and Gradient
- Evaluation of Determinants
- Cramer's Rule
- Inversion

principal			
textbook:	Sydsæter, Hammond, Strøm, Carvajal (2022),		
	Essential Mathematics for Economic Analysis,		
	6th ed. (older editions are equally suitable)		
	The book covers our Chapters 1 to 8 and parts of 9.		
supplementary			
textbook:	Sydsæter, Hammond, Seierstad and Strøm (2008),		
	Further Mathematics for Economic Analysis		
	2nd. ed. (older edition is equally suitable)		
	The book covers parts of our Chapter 9.		
a very good			
alternative:	Chiang and Wainwright (2005),		
	Fundamental Methods of		
	Mathematical Economics, 4th ed.		
	(older editions are equally suitable)		

- 1. Introductory Topics I: Algebra and Equations

- 1.1. Some Basic Concepts and Rules

1 Introductory Topics I: Algebra and Equations 1.1 Some Basic Concepts and Rules

natural numbers:

1, 2, 3, 4, ...

integers

0, ± 1 , ± 2 , ± 3 , ± 4 , ...

where ± 1 stands for both, +1 and -1

• A real number can be expressed in the form

 $\pm m.\alpha_1\alpha_2...$

Examples of real numbers are

-2.5

273.37827866...

- └ 1. Introductory Topics I: Algebra and Equations
 - └─ 1.1. Some Basic Concepts and Rules

Rule

The fraction

p/0

is not defined for any real number p.

Rule

$$a^{-n} = rac{1}{a^n}$$

whenever *n* is a natural number and $a \neq 0$.

• Warning:

$$(a+b)^r
eq a^r + b^r$$

- └─ 1. Introductory Topics I: Algebra and Equations
 - └─ 1.1. Some Basic Concepts and Rules

Rules of Algebra

Rules of Algebra

$$(a+b)^{2} = a^{2}+2ab+b^{2}$$
(1)

$$(a-b)^{2} = a^{2}-2ab+b^{2}$$
(a+b) (a-b) = a^{2}-b^{2}

- └─ 1. Introductory Topics I: Algebra and Equations
 - └─ 1.1. Some Basic Concepts and Rules

Rules for Fractions

$$\frac{a \cdot c}{b \cdot c} = \frac{a}{b} \quad (b \neq 0 \text{ and } c \neq 0)$$

$$\frac{-a}{-b} = \frac{(-1) \cdot a}{(-1) \cdot b} = \frac{a}{b}$$

$$-\frac{a}{b} = \frac{-a}{b} = \frac{-a}{-b}$$

$$\frac{a}{c} + \frac{b}{c} = \frac{a + b}{c}$$

$$\frac{a}{b} + \frac{c}{d} = \frac{a \cdot d}{b \cdot d} + \frac{b \cdot c}{b \cdot d} = \frac{a \cdot d + b \cdot c}{b \cdot d}$$

$$a + \frac{b}{c} = \frac{a \cdot c}{c} + \frac{b}{c} = \frac{a \cdot c + b}{c}$$

- └─ 1. Introductory Topics I: Algebra and Equations
 - └ 1.1. Some Basic Concepts and Rules

Rules for Fractions

$$a \cdot \frac{b}{c} = \frac{a \cdot b}{c}$$
$$\frac{a}{b} \cdot \frac{c}{d} = \frac{a \cdot c}{b \cdot d}$$
$$\frac{a}{b} \cdot \frac{c}{c} = \frac{a}{b} \cdot \frac{d}{c} = \frac{a \cdot c}{b \cdot d}$$

- └ 1. Introductory Topics I: Algebra and Equations
 - └─ 1.1. Some Basic Concepts and Rules

Rules for Powers

$$\begin{aligned} a^{b}a^{c} &= a^{b+c} \\ \frac{a^{b}}{a^{c}} &= a^{b}a^{-c} = a^{b-c} \\ (a^{b})^{c} &= a^{bc} = (a^{c})^{b} \\ a^{0} &= 1 \qquad (\text{valid for } a \neq 0, \text{ because } 0^{0} \text{ is not defined}) \end{aligned}$$

• *Remark:* The symbol \Leftrightarrow means "if and only if".

Rule
$$b = c \iff a^b = a^c$$
 (2)

- └─ 1. Introductory Topics I: Algebra and Equations
 - └ 1.1. Some Basic Concepts and Rules

Rules for Roots

$$egin{array}{rcl} a^{1/2} &=& \sqrt{a} & (ext{valid if } a \geq 0) \ \sqrt{ab} &=& \sqrt{a}\sqrt{b} \ \sqrt{rac{a}{b}} &=& rac{\sqrt{a}}{\sqrt{b}} \end{array}$$

• Warning:

$$\sqrt{a+b} \neq \sqrt{a} + \sqrt{b}$$

- └─ 1. Introductory Topics I: Algebra and Equations
 - └─ 1.1. Some Basic Concepts and Rules

Rules for Roots

$$egin{array}{rcl} a^{1/q} &=& \sqrt[q]{a} \ a^{p/q} &=& \left(a^{1/q}
ight)^p = \left(a^p
ight)^{1/q} = \left(\sqrt[q]{a^p}
ight) \ & (p ext{ an integer, } q ext{ a natural number}) \end{array}$$

Rules for Inequalities

a > b	and	b > c	\Rightarrow	a > c
a > b	and	c > 0	\Rightarrow	ac > bc
a > b	and	<i>c</i> < 0	\Rightarrow	ac < bc
a > b	and	c > d	\Rightarrow	a+c>b+d

- └─ 1. Introductory Topics I: Algebra and Equations
 - └─ 1.1. Some Basic Concepts and Rules

Definition

The *absolute value* of x is denoted by |x|, and

$$|x| = \begin{cases} x & \text{if } x \ge 0\\ -x & \text{if } x < 0 \end{cases}$$

• Furthermore,

$$|x| \leq a$$
 means that $-a \leq x \leq a$

- 1. Introductory Topics I: Algebra and Equations
 - └ 1.2. How to Solve Simple Equations

1.2 How to Solve Simple Equations

In the equation

$$3x + 10 = x + 4$$

x is called a variable.

• An example with the three variables Y, C and I:

$$Y = C + I$$

• Solving an equation means finding all values of the variable(s) that satisfy the equation.

- └─ 1. Introductory Topics I: Algebra and Equations
 - └─ 1.2. How to Solve Simple Equations
 - Two equations that have exactly the same solution are *equivalent equations*.

Rule

To get equivalent equations, do the following to both sides of the equality sign:

- add (or subtract) the same number,
- multiply (or divide) by the same number (different from 0!).

- └─ 1. Introductory Topics I: Algebra and Equations
 - 1.2. How to Solve Simple Equations

Example

$$6p - \frac{1}{2}(2p - 3) = 3(1 - p) - \frac{7}{6}(p + 2)$$

$$6p - p + \frac{3}{2} = 3 - 3p - \frac{7}{6}p - \frac{14}{6}$$

$$6p - p + 3p + \frac{7}{6}p = \frac{3 \cdot 6}{6} - \frac{14}{6} - \frac{3 \cdot 3}{2 \cdot 3}$$

$$\frac{8 \cdot 6 + 7}{6}p = \frac{18 - 14 - 9}{6}$$

$$55p = -5$$

$$p = \frac{-5}{55} = -\frac{1}{11}$$

- └ 1. Introductory Topics I: Algebra and Equations
 - └ 1.2. How to Solve Simple Equations

Example

$$\frac{x+2}{x-2} - \frac{8}{x^2 - 2x} = \frac{2}{x} \quad \text{(not defined for } x = 2, x = 0\text{)}$$

$$\frac{x(x+2)}{x(x-2)} - \frac{8}{x(x-2)} = \frac{2(x-2)}{x(x-2)} \quad \text{(for } x \neq 2 \text{ and } x \neq 0\text{)}$$

$$x(x+2) - 8 = 2(x-2)$$

$$x^2 + 2x - 8 = 2x - 4$$

$$x^2 = 4$$

$$x = -2$$

This is the only solution, since for x = 2 the equation is not defined.

- └ 1. Introductory Topics I: Algebra and Equations
 - ightarrow 1.2. How to Solve Simple Equations

Example

For

$$\frac{z}{z-5} + \frac{1}{3} = \frac{-5}{5-z}$$

no solution exists: For $z \neq 5$ one can multiply both sides by z - 5 to get

$$z + \frac{z-5}{3} = 5$$

$$3z + z - 5 = 15$$

$$4z = 20$$

$$z = 5$$

But for z = 5 the equation is not defined.

- 1. Introductory Topics I: Algebra and Equations
 - 1.3. Equations With Two Variables and With Parameters

1.3 Equations With Two Variables and With Parameters

• Equations can be used to describe a relationship between two variables (e.g., x and y).

Examples

$$y = 10x$$

$$y = 3x + 4$$

$$y = -\frac{8}{3}x - \frac{7}{2}$$

• These equations have a common "linear" structure:

$$y = ax + b$$

where y and x are the variables while a and b are real numbers, called *parameters* or *constants*.

- 1. Introductory Topics I: Algebra and Equations
 - └─ 1.4. Quadratic Equations

1.4 Quadratic Equations

Definition

 $Quadratic \ equations$ (with one unknow variable) have the general form

$$ax^{2} + bx + c = 0$$
 $(a \neq 0)$ (3)

where a, b and c are *constants* (that is, parameters) and x is the unknown variable (for short: the *unknown*)

• Division by the parameter a results in the equivalent equation:

$$x^2 + \frac{b}{a}x + \frac{c}{a} = 0 \tag{4}$$

- 1. Introductory Topics I: Algebra and Equations
 - L 1.4. Quadratic Equations

Example

Solve the equation

$$x^2+8x-9=0$$

The solution applies a method called *completing the square*. This method exploits formula (1)

$$x^{2} + 8x = 9$$

$$x^{2} + 2 \cdot 4 \cdot x = 9$$

$$x^{2} + 2 \cdot 4 \cdot x + 4^{2} = 9 + 4^{2}$$

$$(x + 4)^{2} = 25$$

Therefore, the solutions are $x_1 = 1$ and $x_2 = -9$.

- 1. Introductory Topics I: Algebra and Equations

└ 1.4. Quadratic Equations

• The general case:

$$x^{2} + \frac{b}{a}x + \frac{c}{a} = 0$$

$$x^{2} + \frac{b}{a}x = -\frac{c}{a}$$

$$x^{2} + 2\left(\frac{b/a}{2}\right)x + \left(\frac{b/a}{2}\right)^{2} = \left(\frac{b/a}{2}\right)^{2} - \frac{c}{a}$$

$$\left(x + \frac{b/a}{2}\right)^{2} = \frac{b^{2}}{4a^{2}} - \frac{4ac}{4a^{2}}$$

$$4a^{2}\left(x + \frac{b/a}{2}\right)^{2} = b^{2} - 4ac$$

- 1. Introductory Topics I: Algebra and Equations
 - L 1.4. Quadratic Equations

Note that for

$$b^2 - 4ac < 0$$

no solution would exist.

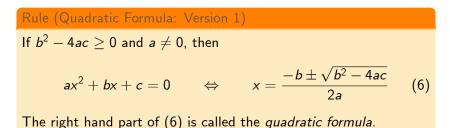
• However, if $b^2 - 4ac > 0$, the solutions are

$$2a\left(x + \frac{b/a}{2}\right) = \sqrt{b^2 - 4ac}$$
$$2a\left(x + \frac{b/a}{2}\right) = -\sqrt{b^2 - 4ac}$$

which is equivalent to

$$2ax + b = \pm \sqrt{b^2 - 4ac} \tag{5}$$

- 1. Introductory Topics I: Algebra and Equations
 - 1.4. Quadratic Equations
 - Solving (5) for x gives the equation on the right hand side of the following rule:



└ 1. Introductory Topics I: Algebra and Equations

L 1.4. Quadratic Equations

• The quadratic formula could be written also in the form

$$x = \frac{-b/a \pm \sqrt{b^2/a^2 - 4c/a}}{2}$$

= $\frac{-b/a}{2} \pm \frac{\sqrt{b^2/a^2 - 4c/a}}{\sqrt{4}}$
= $\frac{-b/a}{2} \pm \sqrt{\frac{(b/a)^2 - 4c/a}{4}}$
= $\frac{-b/a}{2} \pm \sqrt{\frac{(b/a)^2}{4} - c/a}$

(7)

- 1. Introductory Topics I: Algebra and Equations
 - L 1.4. Quadratic Equations

Defining

$$p = \frac{b}{a}$$
 and $q = \frac{c}{a}$ (8)

equation (4) simplifies to

$$x^2 + px + q = 0 \tag{9}$$

and the quadratic formula (7) to the right hand side of the following rule:

Rule (Quadratic Formula: Version 2) If $p^2/4 - q \ge 0$, then $x^2 + px + q = 0 \quad \Leftrightarrow \quad x = -\frac{p}{2} \pm \sqrt{\frac{p^2}{4} - q}$ (10)

- 1. Introductory Topics I: Algebra and Equations
 - L 1.4. Quadratic Equations

Example

Consider again the quadratic equation

$$x^2+8x-9=0$$

that is, p = 8 and q = -9. Therefore, the quadratic formula (10) becomes

$$x_{1,2} = -\frac{8}{2} \pm \sqrt{\frac{8^2}{4} + 9}$$

= -4 \pm \sqrt{16 + 9}
= -4 \pm 5

and the solutions are

$$x_1 = 1$$
 and $x_2 = -9$

- └─ 1. Introductory Topics I: Algebra and Equations
 - L 1.4. Quadratic Equations

• Another useful rule is:

Rule

If x_1 and x_2 are the solutions of $ax^2 + bx + c = 0$, then

$$ax^2 + bx + c = 0$$
 \Leftrightarrow $a(x - x_1)(x - x_2) = 0$

Example

The latter rule implies that

$$x^2+8x-9=0$$

with its solutions $x_1 = 1$ and $x_2 = -9$ can be written in the form

$$(x-1)(x+9)=0$$

- └─ 1. Introductory Topics I: Algebra and Equations
 - 1.5. Linear Equations in Two Unknowns

1.5 Linear Equations in Two Unknowns

- *Economic models* are usually a set of interdependent equations (a *system of equations*).
- The equations of the system can be *linear* or *nonlinear*.
- A (non-economic) example with two linear equations:

$$2x + 3y = 18 (11) 3x - 4y = -7 (12)$$

• We need to find the values of x and y that satisfy both equations.

- └ 1. Introductory Topics I: Algebra and Equations
 - └ 1.5. Linear Equations in Two Unknowns

Rule (Method 1)

Solve one of the equations for one of the variables in terms of the other; then substitute the result into the other equation.

Example

From (11)

$$3y = 18 - 2x$$
$$y = 6 - \frac{2}{3}x$$

- └ 1. Introductory Topics I: Algebra and Equations
 - └ 1.5. Linear Equations in Two Unknowns

Example continued

Inserting in (12) gives

$$3x - 4\left(6 - \frac{2}{3}x\right) = -7$$
$$3x - 24 + \frac{8}{3}x = -7$$
$$\frac{17}{3}x = 17$$

Dividing both sides by 17 gives

$$\frac{1}{3}x = 1$$

$$x = 3$$
(13)

- └ 1. Introductory Topics I: Algebra and Equations
 - └ 1.5. Linear Equations in Two Unknowns

Example (continued)

Inserting (13) in (11) gives

$$2 \cdot 3 + 3y = 18$$
$$3y = 12$$
$$y = 4$$

Rule (Method 2)

Eliminate one of the variables by adding or subtracting a multiple of one equation from the other.

- └ 1. Introductory Topics I: Algebra and Equations
 - └ 1.5. Linear Equations in Two Unknowns

Example

Multiply (11) by 4 and (12) by 3. This gives

$$\begin{array}{rcl}
8x + 12y &=& 72 \\
9x - 12y &=& -21
\end{array}$$

Then add both equations. This gives

Inserting this result in (11) gives

$$2 \cdot 3 + 3y = 18$$

 $3y = 12$
 $y = 4$

- 1. Introductory Topics I: Algebra and Equations
 - └ 1.5. Linear Equations in Two Unknowns

Rule (Method 3)

Solve both equations for the variable that we want to eliminate first; then set the right hand sides of the two resulting equations equal.

- └ 1. Introductory Topics I: Algebra and Equations
 - └─ 1.5. Linear Equations in Two Unknowns

Example

For solving the system

$$y = 5 - x \tag{14}$$

$$-x + y = 1 \tag{15}$$

we solve both equations for y:

$$y = 5 - x$$
 (16)
 $y = 1 + x$ (17)

Since the left hand sides of (16) and (17) are identical, also the right hand sides are identical and we can write:

$$5 - x = 1 + x \tag{18}$$

- └ 1. Introductory Topics I: Algebra and Equations
 - └ 1.5. Linear Equations in Two Unknowns

Example (continued)

We solve (18) for x:

Inserting this result in any of the equations (14) to (17) yields

- 1. Introductory Topics I: Algebra and Equations
 - └─ 1.5. Linear Equations in Two Unknowns

Rule (Method 4)

Solve both equations for the variable that we want to eliminate first (they can still have different constants in front of them); then divide one equation by the other, that is, divide the two left hand sides by each other and divide the two right hand sides by each other.

- └ 1. Introductory Topics I: Algebra and Equations
 - └ 1.5. Linear Equations in Two Unknowns

Example

For solving the system

$$2y - 9 = -3x$$
 (19)

$$-2x + y = 1 \tag{20}$$

we solve both equations for y:

$$2y = 9 - 3x (21)y = 1 + 2x (22)$$

We devide the left hand sides of (21) and (22) and also the right hand sides and get:

$$\frac{2}{1} = \frac{9 - 3x}{1 + 2x} \tag{23}$$

- └ 1. Introductory Topics I: Algebra and Equations
 - └ 1.5. Linear Equations in Two Unknowns

Example (continued)

We solve (23) for x:

$$2(1+2x) = 9-3x$$

 $2+4x = 9-3x$
 $7x = 7$
 $x = 1$

Inserting this result in (22) yields

C

$$y = 1 + 2 = 3$$

- 1. Introductory Topics I: Algebra and Equations
 - └─ 1.5. Linear Equations in Two Unknowns

Example

A prominent model from macroeconomics is

$$Y = C + \overline{I}$$
(24)
$$C = a + bY$$
(25)

where

- Y = Gross Domestic Product (GDP)
- C = Consumption
- \overline{I} = Investment

Y and C are considered here as variables. a and b are positive parameters of the model with b < 1. Also \overline{I} is a parameter.

- 1. Introductory Topics I: Algebra and Equations

└─ 1.5. Linear Equations in Two Unknowns

Example (continued)

Using *method 1* to solve the macroeconomic model (24) and (25), we first eliminate C by substituting C = a + bY in equation (24):

$$Y = a + bY + \overline{I}$$

$$Y - bY = a + \overline{I}$$

$$(1 - b)Y = a + \overline{I}$$

$$Y = \frac{a}{1 - b} + \frac{1}{1 - b}\overline{I}$$
(26)

This equation directly tells us for all parameter values (a, b, and I) the resulting gross domestic product Y.

- └ 1. Introductory Topics I: Algebra and Equations
 - └─ 1.5. Linear Equations in Two Unknowns

Example (continued)

Inserting (26) in (25) gives

$$C = a + b\left(\frac{a}{1-b} + \frac{1}{1-b}\overline{l}\right)$$
$$= \frac{a(1-b)}{1-b} + \frac{ba}{1-b} + \frac{b\overline{l}}{1-b}$$
$$= \frac{a+b\overline{l}}{1-b}$$

- 1. Introductory Topics I: Algebra and Equations
 - L 1.6. Nonlinear Equations

1.6 Nonlinear Equations

- It is possible also to solve nonlinear equations.
- In the following equations, x, y, z, and w are variables and all other letters are parameters.

Example

The solutions of

$$x^3\sqrt{x+2}=0$$

are x = 0 and x = -2.

└─ 1. Introductory Topics I: Algebra and Equations

L 1.6. Nonlinear Equations

Example (continued)

The only solutions of

$$x\left(x+a\right)=x\left(2x+b\right)$$

are x = 0 and x = a - b, because for $x \neq 0$ the equation simplifies to

$$x + a = 2x + b$$

which gives the second solution.

The solutions of

$$x(y+3)(z^2+1)\sqrt{w-3}=0$$

are all x-y-z-w-combinations with x = 0 or y = -3 or w = 3.

- └ 1. Introductory Topics I: Algebra and Equations
 - └─ 1.6. Nonlinear Equations

Example (continued)

The solutions of

$$\lambda y = \lambda z^2$$

are for $\lambda \neq 0$ all y-z-combinations with $y = z^2$ and for $\lambda = 0$ all y-z-combinations.

- 2. Introductory Topics II: Miscellaneous
 - └─ 2.1. Summation Notation

2 Introductory Topics II: Miscellaneous 2.1 Summation Notation

• Suppose that there are six regions, each region being denoted by a number:

i = 1, 2, 3, 4, 5, 6 or even shorter i = 1, 2, ..., 6

• Let the population in a region be denoted by N_i. Then the total population of the six regions is

$$N_1 + N_2 + N_3 + N_4 + N_5 + N_6 = N_1 + N_2 + ... + N_6 = \sum_{i=1}^6 N_i$$

• More generally, if there are *n* regions, the total population is

$$\sum_{i=1}^{n} N_i$$

- └ 2. Introductory Topics II: Miscellaneous
 - └─ 2.1. Summation Notation

Examples

$$\sum_{i=1}^{5} i^2 = 1^2 + 2^2 + 3^2 + 4^2 + 5^2$$

= 1 + 4 + 9 + 16 + 25 = 55
$$\sum_{k=3}^{5} (5k-3) = (5 \cdot 3 - 3) + (5 \cdot 4 - 3) + (5 \cdot 5 - 3) = 51$$

$$\sum_{i=3}^{n} (x_{ij} - \bar{x}_j)^2 = (x_{3j} - \bar{x}_j)^2 + (x_{4j} - \bar{x}_j)^2 + \dots + (x_{nj} - \bar{x}_j)^2$$

- └ 2. Introductory Topics II: Miscellaneous
 - └─ 2.1. Summation Notation
 - The summation sign allows for a compact formulation of lengthy expressions.

Examples

The expression

$$a_1(1-a_1) + a_2(1-a_2) + a_3(1-a_3) + a_4(1-a_4) + a_5(1-a_5)$$

can be written in the compact form

$$\sum_{i=1}^5 a_i (1-a_i)$$

- └ 2. Introductory Topics II: Miscellaneous
 - └─ 2.1. Summation Notation

Examples (continued)

The expression

$$(b)^{3} + (2b)^{4} + (3b)^{5} + (4b)^{6} + (5b)^{7} + (6b)^{8}$$

can be written in the compact form

$$\sum_{i=1}^{6} \left(ib \right)^{2+i}$$

- └ 2. Introductory Topics II: Miscellaneous
 - └─ 2.1. Summation Notation

Rule (Additivity Property)

$$\sum_{i=1}^{n} (a_i + b_i) = \sum_{i=1}^{n} a_i + \sum_{i=1}^{n} b_i$$

Rule (Homogeneity Property)

$$\sum_{i=1}^n c \mathsf{a}_i = c \sum_{i=1}^n \mathsf{a}_i$$

and if $a_i = 1$ for all *i* then

$$\sum\limits_{i=1}^{n} c \mathsf{a}_i = c \sum\limits_{i=1}^{n} \mathsf{a}_i = c \left(\mathsf{n} \cdot 1
ight) = c \mathsf{n}$$

└ 2. Introductory Topics II: Miscellaneous

└─ 2.1. Summation Notation

Rules for Sums

$$\sum_{i=1}^{n} i = 1+2+\ldots+n = \frac{1}{2}n(n+1)$$

$$\sum_{i=1}^{n} i^{2} = 1^{2}+2^{2}+\ldots+n^{2} = \frac{1}{6}n(n+1)(2n+1)$$

$$\sum_{i=1}^{n} i^{3} = 1^{3}+2^{3}+\ldots+n^{3} = \left(\frac{1}{2}n(n+1)\right)^{2} = \left(\sum_{i=1}^{n} i\right)^{2}$$

Rule for Sums

$$\sum_{i=0}^n a^i = \frac{1-a^{n+1}}{1-a}$$

- └ 2. Introductory Topics II: Miscellaneous
 - └─ 2.1. Summation Notation
 - Suppose that a firm calculates the total revenues from its sales in Z regions (indexed by *i*) over S months (indexed by *j*). The revenues are represented by the rectangular array

a_{11}	a_{12}	• • •	a _{1S}
a 21	a 22	•••	a 25
÷	÷	·	÷
a_{Z1}	a_{Z2}	• • •	a _{ZS}

where an element a_{ij} of this array represents the revenues in region *i* (indicates the row) during month *j* (indicates the column).

• For example, element *a*₂₁ represents the revenues in Region 2 during month 1.

- └ 2. Introductory Topics II: Miscellaneous
 - └─ 2.1. Summation Notation
 - The total revenues over all S months in some specific region i (the elements in row i) can be written by

$$\sum_{j=1}^{\mathcal{S}} \mathsf{a}_{ij} = \mathsf{a}_{i1} + \mathsf{a}_{i2} + ... + \mathsf{a}_{iS}$$

and the total revenues over all Z regions during some specific month j (the elements in column j) can be written by

$$\sum_{i=1}^Z a_{ij} = a_{1j} + a_{2j} + ... + a_{Zj}$$

- └ 2. Introductory Topics II: Miscellaneous
 - └─ 2.1. Summation Notation
 - The total revenues over all Z regions and all S months can be expressed by a double sum:

$$\sum_{i=1}^{Z} \left(\sum_{j=1}^{S} a_{ij} \right) = (a_{11} + a_{12} + \dots + a_{1S}) + (a_{21} + a_{22} + \dots + a_{2S}) + \dots + (a_{Z1} + a_{Z2} + \dots + a_{ZS})$$

or equivalently

$$\sum_{j=1}^{S} \left(\sum_{i=1}^{Z} a_{ij} \right) = (a_{11} + a_{21} + \dots + a_{Z1}) + (a_{12} + a_{22} + \dots + a_{Z2}) + \dots + (a_{1S} + a_{2S} + \dots + a_{ZS})$$

• It is usual practice to delete the brackets:

$$\sum\limits_{j=1}^S \sum\limits_{i=1}^Z {\mathsf{a}_{ij}} = \sum\limits_{i=1}^Z \sum\limits_{j=1}^S {\mathsf{a}_{ij}}$$

- └ 2. Introductory Topics II: Miscellaneous
 - └─ 2.1. Summation Notation

• The double sum notation allows us to write lengthy expressions in a compact way.

Rule

$$\sum_{i=1}^{Z} b_i \sum_{j=1}^{S} a_{ij} b_j = \sum_{i=1}^{Z} \sum_{j=1}^{S} a_{ij} b_i b_j = \sum_{j=1}^{S} \sum_{i=1}^{Z} a_{ij} b_i b_j = \sum_{j=1}^{S} b_j \sum_{i=1}^{Z} a_{ij} b_i$$

Rule

Consider some summation sign $\sum_{i=1}^{Z}$. All variables with index *i* must be to the right of that summation sign.

- └ 2. Introductory Topics II: Miscellaneous
 - └─ 2.1. Summation Notation

Example

Consider the expression

$$b_1(a_{11}b_1 + a_{12}b_2 + \dots + a_{15}b_5) + b_2(a_{21}b_1 + a_{22}b_2 + \dots + a_{25}b_5) \vdots + b_5(a_{51}b_1 + a_{52}b_2 + \dots + a_{55}b_5)$$

This sum can be written in the form

$$\sum_{i=1}^{S} b_i (a_{i1}b_1 + a_{i2}b_2 + ... + a_{iS}b_S)$$

- └ 2. Introductory Topics II: Miscellaneous
 - └─ 2.1. Summation Notation

Example (continued)

Writing the brackets in a more compact form gives

$$\sum_{i=1}^{S} b_i \sum_{j=1}^{S} a_{ij} b_j$$

which can be expressed also in the form

$$\sum_{i=1}^{S}\sum_{j=1}^{S}a_{ij}b_ib_j$$

- └ 2. Introductory Topics II: Miscellaneous
 - └─ 2.1. Summation Notation

Example (continued)

Writing the expression

$$\sum_{i=1}^{S}\sum_{j=1}^{S}a_{ij}b_{i}b_{j}$$

in the forms

$$\sum_{i=1}^{S} b_j \sum_{j=1}^{S} a_{ij} b_i , \qquad b_i \sum_{i=1}^{S} \sum_{j=1}^{S} a_{ij} b_j , \text{ or } \qquad \sum_{i=1}^{S} a_{ij} \sum_{j=1}^{S} b_i b_j$$

is not admissable!

- └ 2. Introductory Topics II: Miscellaneous
 - └─ 2.2. Essentials of Set Theory

2.2 Essentials of Set Theory

- Suppose that a restaurant serves four different dishes: fish, pasta, omelette, and chicken.
- This menu can be considered as a *set* with four *elements* or *members* (here: dishes):

 $M = \{$ pasta, omelette, chicken, fish $\}$

- Notice that the order in which the dishes are listed does not matter.
- The sets

$$A = \{1, 2, 3\}$$
 and $B = \{3, 2, 1\}$

are considered equal, because each element in A is also in B and each element in B is also in A.

- 2. Introductory Topics II: Miscellaneous
 - └─ 2.2. Essentials of Set Theory
 - Sets can contain many other types of elements. For example, the set

$$A = \{(1, 3), (2, 3), (1, 4), (2, 4)\}$$

contains four pairs of numbers.

- Sets could contain infinitely many elements.
- The set of "all" real numbers is denoted by \mathbb{R} .
- The set containing as elements "all" pairs of real numbers is denoted by R².
- The notation

$$x \in A$$

indicates that the element x is an element of set A.

The notation

$$x \notin A$$

indicates that the element x is not an element of set A.

- └ 2. Introductory Topics II: Miscellaneous
 - └─ 2.2. Essentials of Set Theory

Example

For the set

$$A = \{a, b, c\}$$

one gets $d \notin A$ and for the set

$$B = \mathbb{R}^2$$

one gets $(345.46, 27.42) \in B$.

- 2. Introductory Topics II: Miscellaneous
 - └─ 2.2. Essentials of Set Theory
 - Let A and B be any two sets.
 - Then A is a *subset* of B if it is true that every member of A is also a member of B.
 - Short hand notation: $A \subseteq B$.
 - If every member of A is also a member of B and at least one element of B is not in A, then A is a strict (or proper) subset of B: A ⊂ B.
 - An empty set { } is denoted by Ø. The empty set is always a subset of any other set.

- └ 2. Introductory Topics II: Miscellaneous
 - └─ 2.2. Essentials of Set Theory

Example

The sets

$$A = \{1, 2, 3\}$$
 and $B = \{1, 2, 3, 4, 5\}$

give $A \subset B$ and therefore, $A \subseteq B$. The sets

 $C = \{1, 3, 2, 4\} \qquad \text{and} \qquad D = \{4, 2, 3, 1\}$ imply that $C \subseteq D$, $D \subseteq C$, and therefore, C = D. └─ 2.2. Essentials of Set Theory

• There are three important set operations: union, intersection, and minus.

 $A \cup B$ In words: "A union B". The elements that belong to at least one of the sets A and B.

$$A \cup B = \{x : x \in A \text{ or } x \in B\}$$

 $A \cap B$ In words: "A intersection B". The elements that belong to both A and B.

$$A \cap B = \{x : x \in A \text{ and } x \in B\}$$

 $A \setminus B$ In words: "A minus B". The elements that belong to A, but not to B.

$$A \setminus B = \{x : x \in A \text{ and } x \notin B\}$$

- └ 2. Introductory Topics II: Miscellaneous
 - └─ 2.2. Essentials of Set Theory

Example

The sets

$$A = \{1, 2, 3\}$$
 and $B = \{3, 4, 5\}$

yield

$$A \cup B = \{1, 2, 3, 4, 5\}$$

 $A \cap B = \{3\}$
 $A \setminus B = \{1, 2\}$

Note that

$$A \cap B + A \setminus B = A$$

- 3. Functions of One Variable

- 3.1. Basic Definitions

3 Functions of One Variable 3.1 Basic Definitions

- Suppose that a variable x can take any value from an interval of real values.
- This interval is denoted as the *domain* D of the real variable x.

Definition

A *function* of a real variable x with domain D is a rule that assigns a unique real number to each number x in D.

- As x varies over the whole domain, the set of all possible resulting values f(x) is called the *range* of f.
- Distinguish between the *function* (the rule) f and the *value* f(x) which denotes the value of f at x.

- 3. Functions of One Variable

└ 3.1. Basic Definitions

 Functions are often denoted by other letters than f (e.g., g, C, F, φ).

Example

$$f(x) = x^3$$

• Often one uses the shorter notation y instead of f(x):

$$y = x^3$$

- y is called the *dependent* (or *endogenous*) variable.
- x is called the *independent* (or *exogenous*) variable.

- The definition of a function is incomplete unless its domain is specified.
- *Convention:* If a function is defined using an algebraic formula, the domain consists of all values of the independent variable for which the formula gives a unique value (unless another domain is explicitly mentioned).

Example

The domain D of

$$f(x) = \frac{1}{x+3}$$

consists of all real numbers $x \neq -3$.

- 3. Functions of One Variable

└─ 3.1. Basic Definitions

Example

Suppose that the total dollar cost of producing x units of a product is given by

$$C(x) = 100x\sqrt{x} + 500$$
 (27)

for each nonnegative real number x that is smaller or equal than the capacity limit x_0 : $D = [0, x_0]$. Suppose that $16 < x_0$. The cost of producing x = 16 units is

$$C(16) = 100 \cdot 16\sqrt{16} + 500$$

= 100 \cdot 16 \cdot 4 + 500
= 6900

- 3. Functions of One Variable

- 3.1. Basic Definitions

Definition

A function f is called *increasing* if $x_1 < x_2$ implies $f(x_1) \le f(x_2)$.

A function f is called *strictly increasing* if $x_1 < x_2$ implies $f(x_1) < f(x_2)$.

A function f is called *decreasing* if $x_1 < x_2$ implies $f(x_1) \ge f(x_2)$.

A function f is called *strictly decreasing* if $x_1 < x_2$ implies $f(x_1) > f(x_2)$.

- The function (27) is strictly increasing.
- The function f(x) = 4 2x is strictly decreasing.

└ 3.2. Graphs of Functions

3.2 Graphs of Functions

- The *Cartesian coordinate system* (the *x-y-plane*) is useful for depicting functions.
- The *x*-*axis* together with the *y*-*axis* separates the plane into four quadrants.
- Any point in the *x-y-plane* represents an *ordered pair* of real numbers (*x*, *y*).
- Figure 3-1 depicts the ordered pair Q = (−5, −2) and the ordered pair P = (3, 4).

- └─ 3. Functions of One Variable
 - └ 3.2. Graphs of Functions

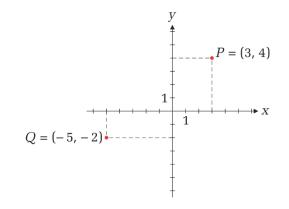


Figure 3-1

└─ 3.2. Graphs of Functions

• Recall that y is often used as short hand notation for f(x).

Definition

The graph of a function f is the set of all points (x, y), where x belongs to the domain of f.

- 3. Functions of One Variable
 - └─ 3.2. Graphs of Functions

Example

Consider the function

$$y = x^2 - 4x + 3$$

Therefore

x	0	1	2	3	4
У	3	0	-1	0	3

Plotting the points (0, 3), (1, 0), (2, -1), (3, 0), and (4, 3) and then drawing a smooth curve through these points gives the following graph.

- └─ 3. Functions of One Variable
 - └ 3.2. Graphs of Functions

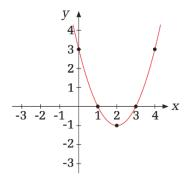


Figure 3-2

• The figure shows a function f with domain D_f and range R_f :

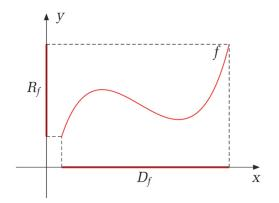


Figure 3-3

- 3. Functions of One Variable
 - └ 3.2. Graphs of Functions

• Some important graphs:

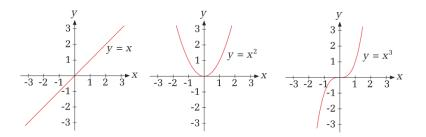


Figure 3-4

└ 3.2. Graphs of Functions

• Some other important graphs:

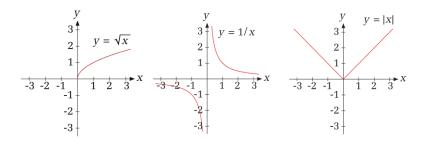


Figure 3-5

└ 3.3. Linear Functions

3.3 Linear Functions

Definition

A linear function has the form

$$f(x) = ax + b$$

with a and b being constants (parameters).

• Take f(x) = ax + b and an arbitrary value of x. Then

$$f(x+1) - f(x) = [a(x+1) + b] - (ax+b)$$

= $ax + a + b - ax - b$
= a

- └ 3.3. Linear Functions
 - This says that f(x) changes by *a* units as *x* is increased by one unit.
 - For this reason, the number *a* is the slope of the graph (a straight line), and so called the *slope* of the linear function.
 - If a > 0, the line slopes upwards.
 - If a < 0, the line slopes downwards.
 - If a = 0, the line is horizontal.
 - The absolute value |a| measures the *steepness* of the line.
 - Since

$$f(0) = a \cdot 0 + b = b$$

the parameter b indicates the intersection of the graph with the y-axis, that is, the value of f(x) at x = 0.

- 3.3. Linear Functions

- The lines of linear functions can be used to solve a system of two linear equations in two unknowns.
- This approach corresponds to "Method 3".

Example

A system of two linear equations with two unknowns was given by equations (16) and (17):

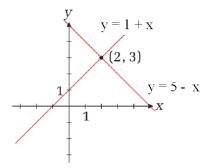
$$y = 5 - x \tag{28}$$

$$y = 1 + x \tag{29}$$

Graphically, this system gives the solution point (x, y) = (2, 3); see Figure 3-6.

The algebraic solution gave the same result: x = 2 and y = 3.

- └─ 3. Functions of One Variable
 - └─ 3.3. Linear Functions





- 3. Functions of One Variable
 - └─ 3.4. Quadratic Functions

3.4 Quadratic Functions

Definition

A quadratic function has the form

$$f(x) = ax^2 + bx + c \tag{30}$$

with a, b, and c being constants $(a \neq 0)$.

- The graph of such a function is called a parabola.
- Its shape roughly resembles \cup when a > 0 and \cap when a < 0.
- Three typical cases are illustrated in the following diagram (with b > 0 and c > 0).
- The dashed lines show the axis of symmetry.

- └─ 3. Functions of One Variable
 - └ 3.4. Quadratic Functions

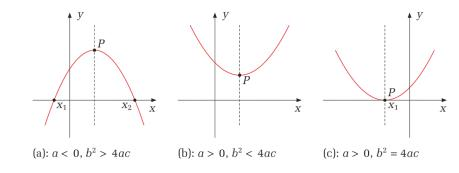


Figure 3-7

• Two key questions:

1. For which values of x (if any) is

$$ax^2 + bx + c = 0 \tag{31}$$

 What are the coordinates of the maximum/minimum point P (called the vertex of the parabola).

└─ 3.4. Quadratic Functions

Answer to Question 1: If b² - 4ac < 0, no intersection exists.
 We know from the quadratic formula (6), that for

$$b^2 - 4ac \geq 0 \tag{32}$$

and
$$a \neq 0$$
 (33)

the two x-values

$$x_1, x_2 = \frac{-b \pm \sqrt{b^2 - 4ac}}{2a}$$
(34)

satisfy (31).

Definition

The values given by the quadratic formula (34) are called the *roots* of the function defined by (30).

Mathematics for Economists - 3. Functions of One Variable - 3.4. Quadratic Functions

• Answer to Question 2: The quadratic function yields:

$$f(x) = ax^{2} + bx + c$$

= $ax^{2} + bx + \frac{b^{2}}{4a} - \frac{b^{2}}{4a} + \frac{4ac}{4a}$
= $a\left(x^{2} + 2x\frac{b}{2a} + \frac{b^{2}}{4a^{2}}\right) - \frac{b^{2}}{4a} + \frac{4ac}{4a}$
= $a\left(x + \frac{b}{2a}\right)^{2} - \underbrace{\frac{b^{2} - 4ac}{4a}}_{\text{constant}}$ (35)

└─ 3. Functions of One Variable

└─ 3.4. Quadratic Functions

Only the term

$$a\left(x+\frac{b}{2a}\right)^2$$

depends on x.

• The term in brackets is positive except for

$$x = -\frac{b}{2a} \tag{36}$$

- Therefore f(x) reaches a maximum/minimum at (36).
- It is a minimum when a > 0 and a maximum when a < 0.

- 3. Functions of One Variable
 - └─ 3.4. Quadratic Functions
 - The axis of symmetry is at position (36).
 - From (35) we know that

$$f\left(-\frac{b}{2a}\right) = -\frac{b^2 - 4ac}{4a}$$

Therefore, the vertex P is given by

$$P=\left(-rac{b}{2a},-rac{b^2-4ac}{4a}
ight)$$

• When a > 0 (vertex represents a minimum), then for $b^2 > 4ac$ the vertex is below the x-axis and for $b^2 < 4ac$ the vertex is above the x-axis (then no intersection with the x-axis exists).

- └─ 3. Functions of One Variable
 - └─ 3.4. Quadratic Functions

Example

The price p per unit obtained by a firm in producing and selling Q units is

$$p(Q) = 102 - 2Q$$

and the cost of producing and selling \boldsymbol{Q} units is

$$C(Q) = 2Q + \frac{1}{2}Q^2$$

Then the profit is

$$\pi(Q) = p(Q) \cdot Q - C(Q)$$

= $(102 - 2Q) Q - \left(2Q + \frac{1}{2}Q^2\right)$
= $-\frac{5}{2}Q^2 + 100Q$ (37)

- 3. Functions of One Variable
 - └─ 3.4. Quadratic Functions

Example continued

Equation (37) is a quadratic function with

$$a=-rac{5}{2}, \qquad b=100, \qquad c=0$$

Since a < 0, the profit has a maximum point (rather than a minimum point) at position

$$Q = -\frac{b}{2a}$$
$$= -\frac{100}{2(-\frac{5}{2})}$$
$$= 20$$

3. Functions of One Variable

└ 3.4. Quadratic Functions

Example continued

The corresponding profit is

$$\pi(20) = -\frac{5}{2}20^2 + 100 \cdot 20$$

= -1000 + 2000
= 1000

Using (34), the graph's intersections with the horizontal axis are at

$$Q_1$$
, $Q_2 = rac{-b\pm\sqrt{b^2-4ac}}{2a} = rac{-100\pm\sqrt{100^2}}{-5}$

which gives $Q_1 = 0$ and $Q_2 = 40$.

└ 3.5. Polynomials

3.5 Polynomials

Definition

A cubic function has the form

$$f(x) = ax^3 + bx^2 + cx + d$$
 (38)

with a, b, c, and d being constants $(a \neq 0)$.

Example

The graph of

$$f(x) = -x^3 + 4x^2 - x - 6$$

is shown in the following figure.

• Changes in the parameters lead to drastic changes in the graphs.

└─ 3. Functions of One Variable

└ 3.5. Polynomials

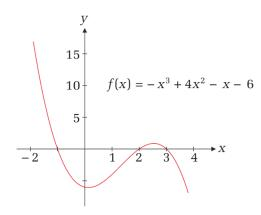


Figure 3-8

- The typical features of a cost function $\mathcal{C}(Q)$ are
 - C(0) > 0
 - C(Q) strictly increasing in Q
 - starts with a positive but decreasing slope before the slopes starts increasing (as the firm reaches its capacity limit).
- These features require that the parameters in the cost function

$$C(Q) = aQ^3 + bQ^2 + cQ + d$$

are a > 0, b < 0, c > 0, d > 0, and $3ac > b^2$.

• The following graph depicts such a cost function.

└─ 3. Functions of One Variable

└ 3.5. Polynomials

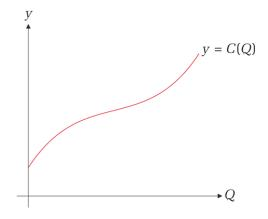


Figure 3-9

└ 3.5. Polynomials

Definition

A general polynomial of degree n has the form

$$f(x) = a_n x^n + a_{n-1} x^{n-1} + \ldots + a_1 x + a_0$$
(39)

with a_n , a_{n-1} , ..., a_0 being constants ($a_n \neq 0$).

The equation

$$a_n x^n + a_{n-1} x^{n-1} + \ldots + a_1 x + a_0 = 0$$

has at most n (real) solutions. That is, the polynomial (39) hast at most n roots.

• Possibly, there are no roots (e.g., $f(x) = x^{100} + 1$).



The graph corresponding to (39) has at most n − 1 "turning points".

Rule (Fundamental Theorem of Algebra)

Every polynomial of the form (39) can be written as a product of linear and quadratic functions.

└─ 3.6. Power Functions

3.6 Power Functions

Definition

A power function has the form

$$f(x) = Ax^r \tag{40}$$

with x > 0, and A and r being constants.

• A special case is
$$A = 1$$
:

$$f(x) = x^r \tag{41}$$

• For all r (41) gives f(1) = 1.

• The graph corresponding to (41) depends on *r* (see next figure).

└─ 3. Functions of One Variable

└ 3.6. Power Functions

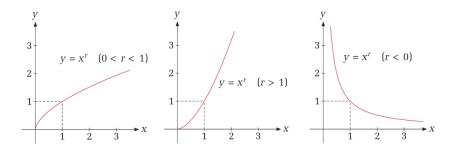


Figure 3-10

- 3. Functions of One Variable
 - └─ 3.7. Exponential Functions

3.7 Exponential Functions

• Exponential functions are widely used in statistics and economics.

Definition

An exponential function has the form

$$f(x) = Aa^x \tag{42}$$

with A and a being positive constants.

- a is called the base.
- Since

$$f(0) = Aa^0 = A$$

(42) can be written in the form

$$f(x) = f(0)a^x$$

- 3. Functions of One Variable
 - └─ 3.7. Exponential Functions

• As a consequence

$$f(1) = f(0)a$$
, $f(2) = f(0)a^2 = f(1)a$, etc.

- Therefore, *a* is the factor by which *f*(*x*) increases or decreases when *x* increases by one unit.
- For a > 1 it is an increase and f(x) is stictly increasing.
- For 0 < a < 1 it is a decrease and f(x) is strictly decreasing.

└─ 3.7. Exponential Functions

• A special case is A = 1:

$$f(x) = a^x \tag{43}$$

Note the difference to the power function

$$g(x) = x^a$$

• Since x is often used to describe units of time (periods), it is usually replaced by t:

$$f(t) = Aa^t \tag{44}$$

- 3. Functions of One Variable
 - └─ 3.7. Exponential Functions

Rule

A quantity K that increases by p% per year will have increased after t years to

$$f(t) = K\left(1 + rac{p}{100}
ight)^t$$

A quantity K that decreases by p% per year will have decreased after t years to

$$f(t) = K\left(1 - rac{p}{100}
ight)^t$$

- └─ 3. Functions of One Variable
 - └─ 3.7. Exponential Functions

Example

 \in 1000 of savings earning an interest rate of 8% per year (p = 8) will have increased after t years to

$$f(t) = 1000 \cdot \left(1 + \frac{8}{100}\right)^t = 1000 \cdot 1.08^t$$

Therefore,

$$f(0) = 1000 \cdot 1.08^{0} = 1000$$

$$f(1) = 1000 \cdot 1.08^{1} = 1080$$

$$\vdots$$

$$f(5) = 1000 \cdot 1.08^{5} = 1469.3$$

└─ 3.7. Exponential Functions

Example

If a car, which at time t = 0 has the value A_0 , depreciates at the rate of 20% each year, its value A(t) at time t is

$$A(t) = A_0 \left(1 - \frac{20}{100}\right)^t = A_0 0.8^t$$

After 5 years its value is

$$A(5) = A_0 0.8^5 \approx A_0 \cdot 0.32$$

that is, only 32% of its original value.

- 3. Functions of One Variable

└─ 3.7. Exponential Functions

 In economics and statistics, the most important base a is the (irrational) number e = 2.718281828459045...

Definition

The natural exponential function has the form

$$f(x) = e^x$$

Rules

All usual rules for powers apply also to this function

$$e^{s}e^{t} = e^{s+t}$$

$$\frac{e^{s}}{e^{t}} = e^{s-t}$$

$$e^{s})^{t} = e^{st}$$
(45)

• Sometimes the notation exp(x) is used instead of e^x .

- 3. Functions of One Variable

└─ 3.8. Logarithmic Functions

3.8 Logarithmic Functions

- If in (44) a > 1, how many periods does it take until f(t) doubles (doubling time)?
- The value of f(t) in period t = 0 is f(0) = A.
- We want to know the period t^* such that

$$f(t^*) = 2A$$

that is, we want the value t^* that solves the equation

$$Aa^{t^*} = 2A$$

or more simply, the value of t^* that solves the equation

$$a^{t^*} = 2$$
 (46)

- 3. Functions of One Variable
 - └─ 3.8. Logarithmic Functions
 - Such questions can be easily answered by using the concept of natural logarithms.
 - Let x denote a positive number.

Definition

The *natural logarithm* of x (denoted by $\ln x$) is the power of the number e(=2,718...) you need to get x:

$$e^{\ln x} = x$$

• More colloquial, ln x is the answer to the following question:

"e to the power of 'what number' gives x"?

- 3. Functions of One Variable

└─ 3.8. Logarithmic Functions

Example

 $\ln 1 = 0$, because "e to the power of zero gives 1":

$$e^0 = 1$$

 $\ln e = 1$, because "e to the power of 1 gives e":

$$e^1 = e$$

 $\ln(1/e) = -1$, because "e to the power of -1 gives 1/e":

$$e^{-1} = \frac{1}{e}$$

 $\ln(e^x) = x$, because "e to the power of x gives e^x ": $e^x = e^x$

 $\ln(-6)$ is not defined because e^x is positive for all x.

- 3. Functions of One Variable
 - └ 3.8. Logarithmic Functions

Rules for Natural Logarithms

$$\ln (xy) = \ln x + \ln y$$

$$\ln \frac{x}{y} = \ln x - \ln y$$

$$\ln (x^{p}) = p \ln x$$

$$\ln 1 = 0$$

$$\ln e = 1$$

$$e^{\ln x} = x$$

$$\ln e^{x} = x$$

(47)

Rule

for x > 0, y > 0: $x = y \iff \ln x = \ln y$

• Warning:

$$\ln (x + y) \neq \ln x + \ln y$$
 and $\ln (x^p) \neq (\ln x)^p$

• What is the solution to (46)? (46) is equivalent to

$$\ln\left(a^{t^*}\right) = \ln 2$$
$$t^* \ln a = \ln 2$$
$$t^* = \frac{\ln 2}{\ln a}$$

Definition

The function

$$f(x) = \ln x$$

is called the *natural logarithmic function* of x. Its domain is x > 0.

- └─ 3. Functions of One Variable
 - └ 3.8. Logarithmic Functions

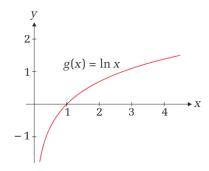


Figure 3-11

• Also logarithms based on numbers other than *e* exist.

Definition

The *logarithm of x to base a* (denoted by $log_a x$) is the power of the base *a* you need to get *x*:

$$a^{\log_a x} = x$$

• More colloquial, $\log_a x$ is the answer to the following question:

"a to the power of 'what number' gives x"?

Example

$$\log_2 8 = 3$$

- 3. Functions of One Variable
 - └ 3.8. Logarithmic Functions

Rules

The same rules as for the natural logarithm apply:

$$log_a(xy) = log_a x + log_a y$$
$$log_a \frac{x}{y} = log_a x - log_a y$$
$$log_a (x^p) = p log_a x$$
$$log_a 1 = 0$$
$$log_a a = 1$$

└ 3.9. Shifting Graphs

3.9 Shifting Graphs

• This section studies in general how the graph of a function f(x) relates to the graphs of the functions

$$f(x) + c$$
, $f(x + c)$, and $cf(x)$,

where c is positive constant.

• As an example, the function

$$y = \sqrt{x}$$

is considered.

- └─ 3. Functions of One Variable
 - └ 3.9. Shifting Graphs

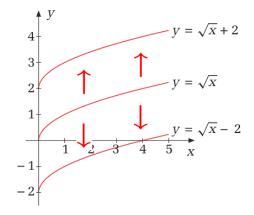


Figure 3-12

- └─ 3. Functions of One Variable
 - └ 3.9. Shifting Graphs

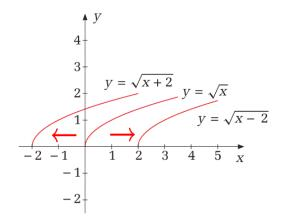


Figure 3-13

- └─ 3. Functions of One Variable
 - └ 3.9. Shifting Graphs

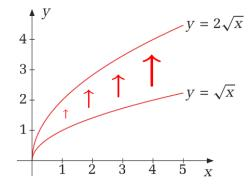


Figure 3-14

- 3. Functions of One Variable
 - 3.9. Shifting Graphs

Rule

- (i) If y = f(x) is replaced by y = f(x) + c, the graph is moved upwards by c units if c > 0 (downwards if c is negative).
- (ii) If y = f(x) is replaced by y = f(x + c), the graph is moved c units to the left if c > 0 (to the right if c is negative).
- (iii) If y = f(x) is replaced by y = cf(x), the graph is stretched vertically if c > 1 and compressed if 0 < c < 1(stretched or compressed vertically and reflected about the x-axis if c is negative).

• As a result, the graph of the function

$$y = 2 - \left(x + 2\right)^2$$

can be constructed with the graph of $y = x^2$ as a reference.

• The graph of
$$y = x^2$$
 can be

reflected about the x-axis,

e moved to the left by two units, and finally

moved upwards by two units.

• Other sequences of these three steps are equally fine.

- └─ 3. Functions of One Variable
 - └ 3.9. Shifting Graphs

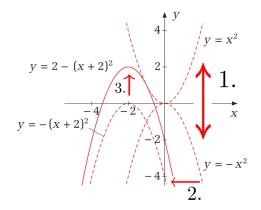


Figure 3-15

- 3. Functions of One Variable

└─ 3.10. Computing With Functions

3.10 Computing With Functions

- Let f(t) and m(t) denote the number of female and male students in year t, while n(t) denotes the total number of students.
- Then

$$n(t) = f(t) + m(t)$$

• The graph of n(t) is obtained by piling the graph of f(t) on top of the graph of m(t).

- 3. Functions of One Variable
 - └─ 3.10. Computing With Functions

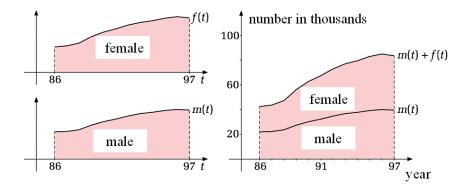


Figure 3-16

- 3. Functions of One Variable
 - └- 3.10. Computing With Functions
 - Suppose that f and g are functions which both have the same domain, namely an interval in the set of real numbers.
 - The sum of f and g is also a function. Here this function is denoted as h

$$h(x) = f(x) + g(x)$$

• The difference between *f* and *g* is also a function. Here this function is denoted as *k*

$$k(x) = f(x) - g(x)$$

- 3. Functions of One Variable
 - └─ 3.10. Computing With Functions

Example

When the cost function is

$$\mathcal{C}(Q) = aQ^3 + bQ^2 + cQ + d$$

the average cost function is

$$A(Q) = \frac{aQ^3 + bQ^2 + cQ + d}{Q}$$
$$= aQ^2 + bQ + c + \frac{d}{Q}$$

This is the sum of a quadratic function $(aQ^2 + bQ + c)$ and a so-called hyperbolic function (d/Q).

- └─ 3. Functions of One Variable
 - └─ 3.10. Computing With Functions

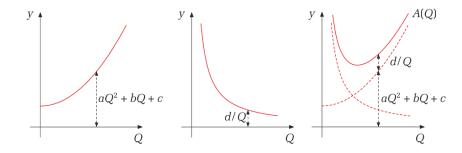


Figure 3-17

- 3. Functions of One Variable
 - └─ 3.10. Computing With Functions

Example

Let R(Q) denote the revenues obtained by producing and selling Q units and suppose that the firm gets a fixed price p per unit.

Therefore R(Q) is a straight line through the origin.

The profit $\pi(\mathbf{Q})$ is given by

$$\pi(Q) = R(Q) - C(Q)$$

The graph of -C(Q) must be added to R(Q). This is equivalent to subtracting the graph C(Q) from R(Q).

The maximum profit is at output Q^* .

- └─ 3. Functions of One Variable
 - └─ 3.10. Computing With Functions

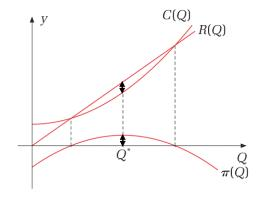


Figure 3-18

- 3. Functions of One Variable
 - └- 3.10. Computing With Functions
 - Suppose that f and g are functions which both are defined in a set A of real numbers.
 - The product of f and g is also a function. Here this function is denoted as h

$$h(x) = f(x) \cdot g(x)$$

• The quotient of *f* and *g* is also a function. Here this function is denoted as *k*

$$k(x) = \frac{f(x)}{g(x)}$$

with $g(x) \neq 0$.

- 3. Functions of One Variable
 - └─ 3.10. Computing With Functions

Definition

Suppose that y = f(u) and u = g(x). Then y is a composite function of x:

$$y=f\left(g(x)\right)$$

with

g(x) being the *interior function* (or *kernel*) and f being the *exterior function*.

- The composite function y = f(g(x)) is often denoted by $f \circ g$ and it is read as "f of g" or "f after g".
- $f \circ g$ and $g \circ f$ are very different composite functions.
- Do not confuse $f \circ g$ with $f \cdot g$.

- 3. Functions of One Variable
 - └─ 3.10. Computing With Functions

Example

Consider the composite function

$$y = e^{-(x-\mu)^2}$$

with μ being a constant.

The choice of the interior and exterior function is to some degree arbitrary.

One could define $g(x) = -(x - \mu)^2$ as the interior function and $f(u) = e^u$ as the exterior function.

Alternatively, one could define $g(x) = (x - \mu)^2$ as the interior function and $f(u) = e^{-u}$ as the exterior function.

3.11 Inverse Functions

• Suppose that the demand quantity *D* for a commodity depends on the price per unit *P* according to

$$D = \frac{30}{P^{1/3}}$$
(48)

• This gives for P = 27 the demand quantity

$$D = \frac{30}{27^{1/3}} = \frac{30}{3} = 10$$

• From the perspective of the producers, however, it may be more natural to treat output as something that the producer can choose and to consider the resulting price. • For this purpose (48) must be *inverted*, that is, *P* must become a function of *D*:

$$P^{1/3}D = 30 P^{1/3} = \frac{30}{D} \left(P^{1/3}\right)^3 = \left(\frac{30}{D}\right)^3 P = \frac{27000}{D^3}$$
(49)

- (49) is the *inverse function* of (48).
- Solving (49) for D, that is, inverting (49) gives (48).
- Therefore, (48) and (49) are inverse functions of each other, or more simply, *inverses*.
- Both functions convey exactly the same information.

- Let f be a function with domain D_f .
- This says that to each x in D_f there corresponds a unique number f(x).
- Then the range of f is R_f and consists of all numbers f(x) obtained by letting x vary in D_f .

Definition

The function f is said to be *one-to-one in* D_f if f never has the same value at any two different points in D_f .

- Then for each one y in R_f there is exactly one x in D_f such that y = f(x).
- The following diagram shows on the left a function f that is one-to-one in D_f and on the right a function g that is not one-to-one in D_f.

└─ 3. Functions of One Variable

└─ 3.11. Inverse Functions

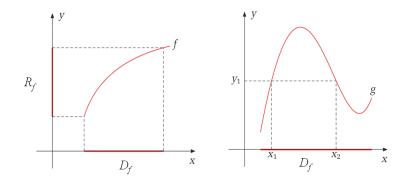


Figure 3-19

• Let f be a function with domain D_f and range R_f .

Rule

If and only if f is one-to-one, it has an inverse function g with domain $D_g = R_f$ and range $R_g = D_f$. This function g is given by the following rule: For each y in D_g the value g(y) is the unique number x in R_g such that f(x) = y. Then

$$g(y) = x \qquad \Longleftrightarrow \qquad y = f(x)$$

with x in D_f and y in D_g .

• As a direct implication

$$g(f(x)) = x$$

In words: g undoes what f did to x.

- └─ 3. Functions of One Variable
 - 3.11. Inverse Functions

Rule

If g is the inverse function of f, then f is the inverse function of g and vice versa.

- If g is the inverse function of f, it is standard to use the notation f⁻¹ for g.
- Note that f^{-1} does not mean 1/f!

Rule

The inverse of the natural exponential function

$$y = e^{x}$$

is the natural logarithmic function

$$x = \ln y$$

- └─ 3. Functions of One Variable
 - └─ 3.11. Inverse Functions

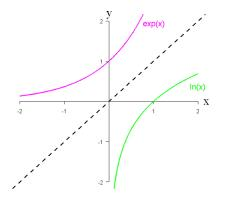


Figure 3-20

4. Differentiation

4.1. Slopes of Curves

4 Differentiation 4.1 Slopes of Curves

- For the graph representing the function y = ax + b the slope was given by the number *a*.
- Consider some arbitrary function f.
- The slope of the corresponding graph at some point x₀ is the slope of the tangent to the graph at x₀.
- In Figure 4-1, point P has the coordinates $(x_0, f(x_0))$.
- The straight line T is the tangent line to the graph at point P.
- It just touches the curve at point *P*.
- The slope of the graph at x_0 is the slope of T.
- This slope is 1/2.

- 4. Differentiation
 - └─ 4.1. Slopes of Curves

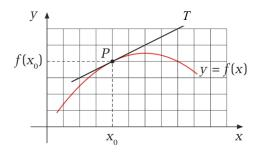


Figure 4-1

- 4. Differentiation
 - └─ 4.2. Tangents and Derivatives

4.2 Tangents and Derivatives

Definition

The slope of the tangent line at point (x, f(x)) is called the *derivative* of f at point x. This number is denoted by f'(x).

- Read f'(x) as "f prime x".
- In Figure 4-1 the point $x = x_0$ was considered.
- The derivative of f at point x₀ was

$$f'(x_0) = \frac{1}{2}$$

- 4. Differentiation
 - 4.2. Tangents and Derivatives
 - In Figure 4-2, P and Q are points on the curve (graph).
 - The entire straight line through P and Q is called a *secant*.
 - Keep P fixed, but move Q along the curve towards P.
 - Then the secant rotates around *P* towards the limiting straight line *T*.
 - T is the tangent (line) to the curve at P.

- 4. Differentiation
 - └─ 4.2. Tangents and Derivatives

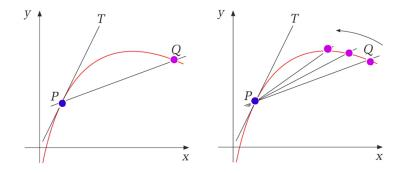


Figure 4-2

- 4. Differentiation
 - └─ 4.2. Tangents and Derivatives
 - Define Δx to be the distance between x₀ and the x-coordinate of point Q (see Figure 4-3).
 - The coordinates of the points *P* and *Q* can be written in the form

$$P = (x_0, f(x_0))$$
 and $Q = (x_0 + \Delta x, f(x_0 + \Delta x))$

• The slope m_{PQ} of the secant PQ is

$$m_{PQ} = \frac{f(x_0 + \Delta x) - f(x_0)}{(x_0 + \Delta x) - x_0}$$
$$= \frac{f(x_0 + \Delta x) - f(x_0)}{\Delta x}$$

• For $\Delta x = 0$ this quotient is not defined.

- 4. Differentiation
 - 4.2. Tangents and Derivatives

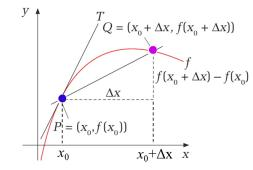


Figure 4-3

└ 4.2. Tangents and Derivatives

- As Q moves towards P, Δx tends to 0 and the slope of the secant PQ tends towards the slope of the tangent T.
- The mathematical symbol

$\lim_{\Delta x \to 0}$

in front of some expression denotes the value of the expression as Δx tends towards 0.

Definition

The derivative of the function f at point x_0 , denoted by $f'(x_0)$, is given by the formula

$$f'(x_0) = \lim_{\Delta x \to 0} \frac{f(x_0 + \Delta x) - f(x_0)}{\Delta x}$$
(50)

4. Differentiation

└─ 4.2. Tangents and Derivatives

Example

The derivative of $f(x) = x^2$ at point x_0 is according to formula (50)

$$f'(x_0) = \lim_{\Delta x \to 0} \frac{(x_0 + \Delta x)^2 - (x_0)^2}{\Delta x}$$
$$= \lim_{\Delta x \to 0} \frac{(x_0)^2 + 2x_0\Delta x + (\Delta x)^2 - (x_0)^2}{\Delta x}$$
$$= \lim_{\Delta x \to 0} \frac{2x_0\Delta x + (\Delta x)^2}{\Delta x}$$

For all $\Delta x \neq 0$ we can cancel Δx and obtain

$$f'(x_0) = \lim_{\Delta x \to 0} \left(2x_0 + \Delta x \right) = 2x_0$$

4. Differentiation

└─ 4.2. Tangents and Derivatives

- By f'(x) we mean the function that gives us for every point x_0 the derivate of f(x) at point x_0 .
- We call f'(x) the *derivative* of f(x).

4. Differentiation

└─ 4.2. Tangents and Derivatives

 In place of f'(x) often y' or the differential notation of Leibniz is used:

$$\frac{\mathrm{d}y}{\mathrm{d}x}$$
, $\mathrm{d}y / \mathrm{d}x$, $\frac{\mathrm{d}f(x)}{\mathrm{d}x}$, $\mathrm{d}f(x) / \mathrm{d}x$, $\frac{\mathrm{d}}{\mathrm{d}x}f(x)$

• The derivative f'(x) can be used to define the notion of increasing and decreasing functions.

Definition

- $f'(x) \geq 0$ for all x in $D_f \iff$
- f'(x) > 0 for all x in $D_f \iff$
- $f'(x) \leq 0$ for all x in $D_f \iff$
- f'(x) < 0 for all x in $D_f \iff$

- \implies f is increasing in D_f
 - \Rightarrow f is strictly increasing in D_f
 - \Rightarrow f is decreasing in D_f
- \implies f is strictly decreasing in D_f

- 4. Differentiation
 - └─ 4.3. Rules for Differentiation

4.3 Rules for Differentiation

• The derivative of a function f at point x_0 was defined by

$$f'(x_0) = \lim_{\Delta x \to 0} \frac{f(x_0 + \Delta x) - f(x_0)}{\Delta x}$$

Definition

If this limit exists, f is *differentiable* at x_0 . If f is differentiable at every point x_0 in the domain D_f , then we call f *differentiable*.

- 4. Differentiation
 - └ 4.3. Rules for Differentiation

Rule of Differentiation

Rule 1 (power rule): $f(x) = x^a \implies f'(x) = ax^{a-1}$

with *a* being an arbitrary constant.

Examples

$$\begin{array}{rcl} f(x) &=& x^3 &\Rightarrow & f'(x) = 3x^2 \\ f(x) &=& 3x^8 &\Rightarrow & f'(x) = 3 \cdot 8x^7 = 24x^7 \end{array}$$

4. Differentiation

└ 4.3. Rules for Differentiation

Rules of Differentiation

Rule 2:
$$f(x) = A$$
 \Rightarrow $f'(x) = 0$ Rule 3: $f(x) = A + g(x)$ \Rightarrow $f'(x) = g'(x)$ Rule 4: $f(x) = Ag(x)$ \Rightarrow $f'(x) = Ag'(x)$

Examples

$$f(x) = 5 \qquad \Rightarrow \qquad f'(x) = 0$$

$$f(x) = 5 + 2x \qquad \Rightarrow \qquad f'(x) = 2$$

$$f(x) = 5 \cdot 2x \qquad \Rightarrow \qquad f'(x) = 5 \cdot 2 = 10$$

- └─ 4. Differentiation
 - └ 4.3. Rules for Differentiation

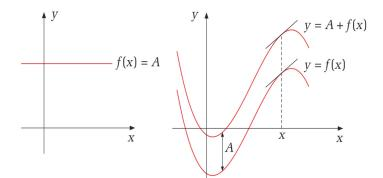


Figure 4-4

- 4. Differentiation
 - 4.3. Rules for Differentiation

Rule of Differentiation

Rule 5 (sums): If both f and g are differentiable at x, then the sum f + g and the difference f - g are both differentiable at x, and

$$h(x) = f(x) \pm g(x) \qquad \Rightarrow \qquad h'(x) = f'(x) \pm g'(x)$$

Example

$$h(x) = x^3 - 5x^{-2} \Rightarrow h'(x) = 3x^2 - (-2 \cdot 5x^{-3})$$

= $3x^2 + 10x^{-3}$

- 4. Differentiation
 - └ 4.3. Rules for Differentiation

Rule of Differentiation

Rule 6 (products): If both f and g are differentiable at x, then so is $h = f \cdot g$, and

$$h(x) = f(x) \cdot g(x) \qquad \Rightarrow \qquad h'(x) = f'(x) \cdot g(x) + f(x) \cdot g'(x)$$

4. Differentiation

└─ 4.3. Rules for Differentiation

Example

The function

$$h(x) = (x^3 - x) (5x^4 + x^2)$$

can be written as

$$h(x) = f(x) \cdot g(x)$$

with

$$f(x) = (x^3 - x)$$

$$g(x) = (5x^4 + x^2)$$

Therefore

$$h'(x) = f'(x) \cdot g(x) + f(x) \cdot g'(x)$$

= $(3x^2 - 1) (5x^4 + x^2) + (x^3 - x) (20x^3 + 2x)$
= $35x^6 - 20x^4 - 3x^2$

- 4. Differentiation
 - 4.3. Rules for Differentiation

Rule of Differentiation

Rule 7 (quotient): If both f and g are differentiable at x and $g(x) \neq 0$, then h = f/g is differentiable at x, and

$$h(x) = rac{f(x)}{g(x)}$$
 \Rightarrow $h'(x) = rac{f'(x) \cdot g(x) - f(x) \cdot g'(x)}{(g(x))^2}$

- 4. Differentiation
 - └─ 4.3. Rules for Differentiation

Example

The derivative of the function

$$h(x) = \frac{3x-5}{x-2} = \frac{f(x)}{g(x)}$$

is

$$h'(x) = \frac{f'(x) \cdot g(x) - f(x) \cdot g'(x)}{(g(x))^2}$$

= $\frac{3 \cdot (x-2) - (3x-5) \cdot 1}{(x-2)^2}$
= $\frac{-1}{(x-2)^2}$

Note that h(x) is strictly decreasing at all $x \neq 2$.

- 4. Differentiation
 - └- 4.3. Rules for Differentiation

Rule of Differentiation

Rule 8 (chain rule): If g is differentiable at x and f is differentiable at u = g(x), then the composite function h(x) = f(g(x)) is differentiable at x, and

$$h'(x) = f'(u) \cdot g'(x) = f'(g(x)) \cdot g'(x)$$

• In words: First differentiate the exterior function with respect to the interior function (kernel), then multiply by the derivative of the interior function.

- 4. Differentiation
 - └ 4.3. Rules for Differentiation

Example

Let
$$f(u) = u^3$$
 and $g(x) = 2 - x^2$. The derivative of

$$h(x) = f(g(x)) = (2 - x^2)^3$$

$$h'(x) = f'(g(x)) \cdot g'(x)$$

= $3(2-x^2)^2 \cdot (-2x)$
= $-6x(4-4x^2+x^4)$
= $-6x^5+24x^3-24x$

Mathematics for Economists

4. Differentiation

└ 4.3. Rules for Differentiation

Expressing the eight rules in Leibniz's differential notation gives

Rule 1 :
$$\frac{d}{dx} (x^{a}) = ax^{a-1}$$

Rule 2 :
$$\frac{d}{dx}A = 0$$

Rule 3 :
$$\frac{d}{dx}[A+f(x)] = \frac{d}{dx}f(x)$$

Rule 4 :
$$\frac{d}{dx}[Af(x)] = A\frac{d}{dx}f(x)$$

Rule 5 :
$$\frac{d}{dx}[f(x) \pm g(x)] = \frac{d}{dx}f(x) \pm \frac{d}{dx}g(x)$$

4. Differentiation

└ 4.3. Rules for Differentiation

Rule 6 :
$$\frac{d}{dx} [f(x) \cdot g(x)] = \left[\frac{d}{dx}f(x)\right] \cdot g(x) + f(x) \cdot \left[\frac{d}{dx}g(x)\right]$$

Rule 7 :
$$\frac{d}{dx} \left[\frac{f(x)}{g(x)}\right] = \frac{\left[\frac{d}{dx}f(x)\right] \cdot g(x) - f(x) \cdot \left[\frac{d}{dx}g(x)\right]}{g(x)^2}$$

Rule 8 :
$$\frac{d}{dx}f(g(x)) = \frac{d}{dg(x)}f(g(x)) \cdot \frac{d}{dx}g(x)$$

4. Differentiation

└─ 4.4. Higher-Order Derivatives

4.4 Higher-Order Derivatives

- The derivate f' of a function y = f(x) is called the *first* derivate of f.
- If f' is also differentiable, then we can differentiate f' in turn.
- The result is called the second order derivative and it is written as f" or y".

Definition

f''(x) is the second order derivative of f evaluated at the particular point x.

4. Differentiation

└─ 4.4. Higher-Order Derivatives

• f'' or y'' can be written in the differential notation as

$$\frac{\mathsf{d}}{\mathsf{d}x}\left[\frac{\mathsf{d}}{\mathsf{d}x}f\left(x\right)\right]$$

or more simply as

$$\frac{d^2 f(x)}{dx^2} \quad \text{or} \quad \frac{d^2 y}{dx^2}$$

4. Differentiation

└─ 4.4. Higher-Order Derivatives

Example

The first derivative of

$$f(x) = 2x^5 - 3x^3 + 2x$$

is

$$f'(x) = 10x^4 - 9x^2 + 2$$

Therefore, the second order derivative is

$$f''(x) = 40x^3 - 18x$$

- 4. Differentiation
 - └─ 4.4. Higher-Order Derivatives
 - Let I denote some interval on the real line.
 - The second order derivative f''(x) is the derivative of f'(x). Therefore

$$f''(x) \ge 0 \text{ on } I \iff f' \text{ is increasing on } I$$

 $f''(x) \le 0 \text{ on } I \iff f' \text{ is decreasing on } I$

• The consequences are illustrated in the following figure.

Mathematics for Economists

- 4. Differentiation
 - └ 4.4. Higher-Order Derivatives

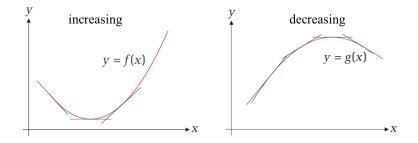


Figure 4-5

- 4. Differentiation
 - 4.4. Higher-Order Derivatives
 - Suppose that *f* is continuous in the interval *I* and twice differentiable in the interior of *I*.

Definition

$$f''(x) \ge 0$$
 for all x in I \iff f is convex on I
 $f''(x) \le 0$ for all x in I \iff f is concave on I

- If *I* is the real line, the interval is not mentioned explicitly ("*f* is convex" or "*f* is concave").
- One can further distinguish between *increasing convex* and *decreasing convex* and also between *increasing concave* and *decreasing concave* (see next figure).

- 4. Differentiation
 - 4.4. Higher-Order Derivatives

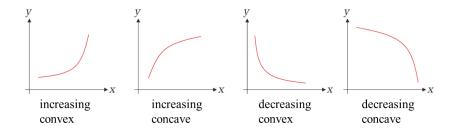


Figure 4-6

4. Differentiation

└─ 4.4. Higher-Order Derivatives

 Let y = f(x). The derivate of f" is called the third-order derivative and is denoted by

$$f'''$$
 or y''' or $\frac{d^3}{dx^3}f(x)$

• Correspondingly, the *n*th derivative of *f* is denoted by

$$f^{(n)}$$
 or $y^{(n)}$ or $\frac{d^n}{dx^n}f(x)$

- 4. Differentiation
 - 4.5. Derivative of the Exponential Function

4.5 Derivative of the Exponential Function

f

• The derivative of a function f was defined by

$$f'(x_0) = \lim_{\Delta x \to 0} \frac{f(x_0 + \Delta x) - f(x_0)}{\Delta x}$$

For the natural exponential function f(x) = e^x this definition gives (note that e^{x₀} is a constant):

$$\begin{aligned} f'(x_0) &= \lim_{\Delta x \to 0} \frac{e^{x_0 + \Delta x} - e^{x_0}}{\Delta x} \\ &= \lim_{\Delta x \to 0} \frac{e^{x_0} e^{\Delta x} - e^{x_0}}{\Delta x} \\ &= \lim_{\Delta x \to 0} \frac{e^{x_0} (e^{\Delta x} - 1)}{\Delta x} \\ &= e^{x_0} \lim_{\Delta x \to 0} \frac{e^{\Delta x} - 1}{\Delta x} \end{aligned}$$

- 4. Differentiation
 - 4.5. Derivative of the Exponential Function

It can be shown that

$$\lim_{\Delta x \to 0} \frac{e^{\Delta x} - 1}{\Delta x} = 1$$

• Therefore,

$$f'(x_0) = e^{x_0} \cdot 1 = e^{x_0}$$

Rule of Differentiation

Rule 9:

$$f(x) = e^x \qquad \Rightarrow \qquad f'(x) = e^x$$

The derivative of $f(x) = e^x$ is equal to the function itself.

Since

$$f(x)=e^x>0$$

the same is true for the derivative f'(x).

4. Differentiation

4.5. Derivative of the Exponential Function

• Rule 9 can be combined with the chain rule (rule 8):

$$f(x) = e^{g(x)} \qquad \Rightarrow \qquad f'(x) = e^{g(x)}g'(x)$$

Example

The derivative of

$$f(x) = x^p e^{ax}$$
 (with p and a being constants)

is (exploiting the product rule and the chain rule)

$$f'(x) = px^{p-1}e^{ax} + x^{p}e^{ax}a$$

= $px^{p-1}e^{ax} + x^{p-1}x^{1}e^{ax}a$
= $x^{p-1}e^{ax}(p+ax)$

4. Differentiation

└- 4.5. Derivative of the Exponential Function

The derivative of

$$f(x) = a^x$$

with a being some positive constant can be computed by exploiting rule 9.

• Using (45) and (47), we get

$$f(x) = a^{x} = \left(e^{\ln a}\right)^{x} = e^{(\ln a)x}$$

Therefore, the chain rule gives

$$f'(x) = e^{(\ln a)x} \ln a = a^x \ln a$$
 (51)

- Note that for a = e the derivative simplifies to $f'(x) = e^x$.
- Therefore, (51) is a generalisation of rule 9.

- 4. Differentiation
 - 4.5. Derivative of the Exponential Function

Example

The derivative of

$$f(x) = x2^{3x} = x(2^3)^x = x8^x$$

is, using the product rule and (51),

$$f'(x) = 8^{x} + x8^{x} \ln 8$$

= 8^{x} (1 + x \ln 8)

- 4. Differentiation
 - 4.6. Derivative of the Natural Logarithmic Function

4.6 Derivative of the Natural Logarithmic Function

• The natural logarithmic function is

$$g(x) = \ln x$$

• Due to (2) it is equivalent to

$$e^{g(x)} = e^{\ln x}$$

and, using (47), to

$$e^{g(x)} = x \tag{52}$$

The left and right-hand sides of this equation can be considered as two functions of x, namely h(x) = e^{g(x)} and k(x) = x. At all values of x these two functions have the same value (that is, their graphs are identical).

Mathematics for Economists

- 4. Differentiation
 - 4.6. Derivative of the Natural Logarithmic Function
 - Therefore, also the derivatives, h'(x) and k'(x), have the same value.
 - Differentiating both sides of (52) with respect to x gives

$$e^{g(x)}g'(x) = 1$$
 (53)

• Making use of (52), (53) can be written in the form

$$g'(x) = \frac{1}{x}$$

giving rise to the following rule:

Rule of Differentiation

Rule 10:
$$f(x) = \ln x \implies f'(x) = \frac{1}{x}$$

4. Differentiation

4.6. Derivative of the Natural Logarithmic Function

• Combining rule 10 and the chain rule gives

$$f(x) = \ln g(x) \qquad \Rightarrow \qquad f'(x) = \frac{1}{g(x)}g'(x) = \frac{g'(x)}{g(x)}$$

Example

The derivative of

$$f(x) = \ln(1-x)$$

is (for all x < 1)

$$f'(x) = \frac{1}{1-x}(-1) = \frac{1}{x-1}$$

Mathematics for Economists

4. Differentiation

4.6. Derivative of the Natural Logarithmic Function

For differentiating the function

$$f(x) = x^x$$

neither the power rule (it requires the exponent to be a constant) nor the rule for exponential functions (it requires the base to be a constant) can be applied.

• Taking natural logarithms of each side gives

$$\ln f(x) = \ln x^x$$

and therefore

$$\ln f(x) = x \ln x$$

• Differentiating both sides with respect to x gives

$$\frac{1}{f(x)}f'(x) = \ln x + x\frac{1}{x}$$

4. Differentiation

4.6. Derivative of the Natural Logarithmic Function

• Noting that
$$f(x) = x^x$$
 gives

$$\frac{1}{x^x}f'(x) = \ln x + 1$$

and multiplying both sides by x^x yields

$$f'(x) = x^x \left(\ln x + 1 \right)$$

5. Single-Variable Optimization

5.1. Introduction

5 Single-Variable Optimization 5.1 Introduction

- The points in the domain of f where f(x) reaches a maximum or a minimum are called *extreme points* or *optimal points*.
- Every extreme point (optimal point) is either a maximum point or a minimum point (exception: f(x) = a with a being a constant).

Definition

If f(x) has the domain D, then

$$c \in D$$
 is a max. point for $f(x) \Leftrightarrow f(x) \leq f(c)$ for all $x \in D$

 $d \in D$ is a min. point for $f(x) \Leftrightarrow f(x) \geq f(d)$ for all $x \in D$

- If in the definition a strict inequality applies, then we speak of a *strict maximum point* or a *strict minimum point*.
- If c is a maximum point, then f(c) is called the *maximum value*.
- If d is a minimum point, then f(d) is called the *minimum value*.
- If c is a maximum point of the function f, then it is a minimum point of the function -f.
- Therefore, a maximization problem can always be converted into a minimization problem, and vice versa.

- └ 5. Single-Variable Optimization
 - \lfloor 5.1. Introduction

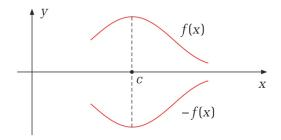


Figure 5-1

Mathematics for Economists 5. Single-Variable Optimization 5.1. Introduction

- Except for the boundary points of the domain *D*, every point in *D* is an *interior point*.
- If f is a differentiable function that has a maximum or minimum at an interior point c ∈ D, then the tangent line to its graph must be horizontal at that point.
- When the tangent line is horizontal, the corresponding point *c* is called a *stationary point*.

Rule (First-Order Condition)

Suppose that a function f is differentiable in an interval I and that c is an interior point of I. For x = c to be a maximum point for f in I, a necessary condition is that it is a stationary point for f:

f'(c) = 0 (first order condition)

Mathematics for Economists 5. Single-Variable Optimization 5.1. Introduction

- Figure 5-2 illustrates the meaning of the first-order condition.
- The two stationary points c and d are extreme points.
- However, the first-order condition says nothing about those points of a function that are not differentiable.
- In Figure 5-3 no stationary point exists.
- Points *a* and *b* are not interior points.
- The points *b* and *d* are extreme points, even though they are not differentiable.

- 5. Single-Variable Optimization
 - $_$ 5.1. Introduction

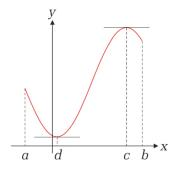


Figure 5-2

- └ 5. Single-Variable Optimization
 - \lfloor 5.1. Introduction

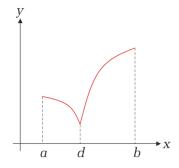


Figure 5-3

Mathematics for Economists 5. Single-Variable Optimization 5.1. Introduction

- The first-order condition merely states a *necessary* condition for an interior extreme point of a differentiable function.
- Figure 5-4 illustrates that the condition is not *sufficient*.
- It shows three stationary points: x_0 , x_1 , and x_2 .
- Neither of these points is an extreme point.
- At the stationary point x₀ the function f has a local maximum (a local extreme point).
- At x₁ it has a *local minimum* (another local extreme point).
- x_2 is not a local extreme point.

- └ 5. Single-Variable Optimization
 - $_$ 5.1. Introduction

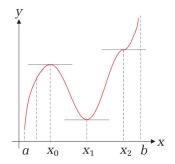


Figure 5-4

- 5. Single-Variable Optimization
 - └─ 5.2. Simple Tests for Extreme Points

5.2 Simple Tests for Extreme Points

• Studying the sign of the derivative of a function *f* can help to find its maximum or minimum points.

Definition (First-Derivative Test)

If $f'(x) \ge 0$ for $x \le c$ and $f'(x) \le 0$ for $x \ge c$, then x = c is a maximum point for f.

If $f'(x) \leq 0$ for $x \leq d$ and $f'(x) \geq 0$ for $x \geq d$, then x = d is a minimum point for f.

- └─ 5. Single-Variable Optimization
 - 5.2. Simple Tests for Extreme Points

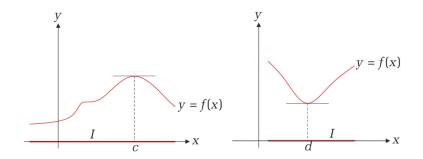


Figure 5-5

- 5. Single-Variable Optimization
 - └ 5.2. Simple Tests for Extreme Points

Example

The concentration of a drug in the bloodstream t hours after injection is given by the formula

$$z(t) = \frac{t}{t^2 + 4}$$

For finding the time of maximum concentration c(t) must be differentiated with respect to t:

$$c'(t) = \frac{1 \cdot (t^2 + 4) - t \cdot 2t}{(t^2 + 4)^2} = \frac{4 - t^2}{(t^2 + 4)^2} = \frac{(2 - t)(2 + t)}{(t^2 + 4)^2}$$

For $t \ge 0$, the term (2-t) alone determines the algebraic sign of the fraction. If $t \le 2$, then $c'(t) \ge 0$, whereas if $t \ge 2$, then $c'(t) \le 0$. Therefore t = 2 is a maximum.

- 5. Single-Variable Optimization
 - 5.2. Simple Tests for Extreme Points

• Recall that

- $f''(x) \ge 0$ for all x in $I \iff f$ is convex on I $f''(x) \le 0$ for all x in $I \iff f$ is concave on I
- The first-derivative test is also useful for concave and convex functions.

Rule

Suppose f is a concave (convex) function in an interval I. If c is a stationary point for f in the interior of I, then c is a maximum (minimum) point for f in I.

- 5. Single-Variable Optimization
 - └─ 5.2. Simple Tests for Extreme Points

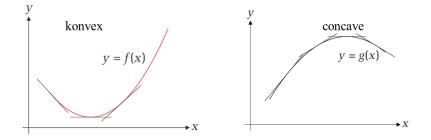


Figure 5-6

- 5. Single-Variable Optimization
 - └─ 5.3. The Extreme Value Theorem

5.3 The Extreme Value Theorem

- Recall that stationary points are not necesserily extreme points (Figure 5-4) and that extreme points are not necessarily stationary points (Figure 5-3).
- The following theorem gives a sufficient condition for the existence of a minimum and a maximum.

Rule (Extreme Value Theorem)

Suppose that f is a continuous function over a closed and bounded interval [a, b]. Then there exists a point d in [a, b] where f has a minimum, and a point c in [a, b] where f has a maximum, so that

 $f(d) \le f(x) \le f(c)$ for all x in [a, b]

- └ 5. Single-Variable Optimization
 - └ 5.3. The Extreme Value Theorem

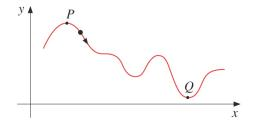


Figure 5-7

- 5. Single-Variable Optimization
 - └─ 5.3. The Extreme Value Theorem
 - Every extreme point must belong to one of the following three different sets:
 - (a) interior points in I where f'(x) = 0 (stationary points)
 - (b) end points of *I* (if included in *I*)
 - (c) interior points in I where f' does not exist.
 - Points satisfying any one of these three conditions will be called *candidate extreme points*.

- 5. Single-Variable Optimization
 - └─ 5.3. The Extreme Value Theorem
 - In economics we usually work with functions that are differentiable everywhere. This rules out extreme points of type (c).

Rule

Therefore, the following procedure can be applied to find the extreme points:

- Find all stationary points of f in (a, b).
- Evaluate f at the end points a and b and also at all stationary points.
- The largest function value found in step 2 is the maximum value, and the smallest function value is the minimum value of f in [a, b].

5. Single-Variable Optimization

└─ 5.4. Local Extreme Points

5.4 Local Extreme Points

- So far the chapter discussed *global* optimization problems, that is, all points in the domain were considered without exception.
- In Figure 5-8 c₁, c₂, and b are local maximum points and a, d₁, and d₂ are local minimum points.
- Point d_1 is the global minimum, point b the global maximum.
- The approach to the analysis of global extreme points can be largely adapted to local extreme points. Instead of the domain *D* only the neighbourhood of a local extreme point must be considered.

└ 5. Single-Variable Optimization

└─ 5.4. Local Extreme Points

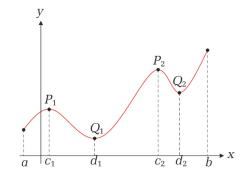


Figure 5-8

5.5 Inflection Points

• Points at which a function changes from being convex to being concave, or vice versa, are called *inflection points*.

Definition

The point c is called an inflection point for the function f if there exists an interval (a, b) about c such that:

(a) $f''(x) \ge 0$ in (a, c) and $f''(x) \le 0$ in (c, b), or (b) $f''(x) \le 0$ in (a, c) and $f''(x) \ge 0$ in (c, b)

• If c is an inflection point, then we refer to the point (c, f(c)) as an inflection point on the graph of f.

- └─ 5. Single-Variable Optimization
 - └ 5.5. Inflection Points

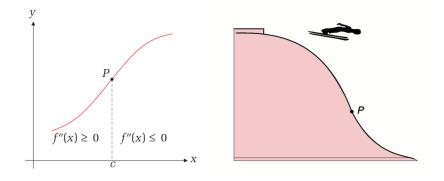


Figure 5-9

- 5. Single-Variable Optimization
 - 5.5. Inflection Points

Rule (Test for Inflection Point)

Let f be a function with a continuous second derivative in an interval I, and let c be an interior point in I.

(a) If c is an inflection point for f, then f"(c) = 0.
(b) If f"(c) = 0 and f" changes sign at c, then c is an inflection point for f.

- Part (a) says that f''(c) = 0 is a necessary condition for an inflection point at c.
- However, it is not a sufficient condition. Part (b) says that also a change of the sign of f'' is required.

5. Single-Variable Optimization

└─ 5.5. Inflection Points

Example

The function

$$f(x) = x^4$$

has the first derivative

$$f'(x) = 4x^3$$

and the second-order derivative

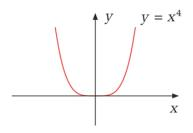
$$f''(x) = 12x^2$$

Therefore

$$f''(0)=0$$

but f''(x) does not change sign at x = 0.

- └ 5. Single-Variable Optimization
 - └─ 5.5. Inflection Points





5. Single-Variable Optimization

└─ 5.5. Inflection Points

Example

The cubic function

$$f(x) = \frac{1}{9}x^3 - \frac{1}{6}x^2 - \frac{2}{3}x + 1$$

has the first derivative

$$f'(x) = \frac{1}{3}x^2 - \frac{1}{3}x - \frac{2}{3}x -$$

and the second-order derivative

$$f''(x) = \frac{2}{3}x - \frac{1}{3} = \frac{2}{3}\left(x - \frac{1}{2}\right)$$

Therefore f''(1/2) = 0 and $f''(x) \ge 0$ for $x \ge 1/2$ and $f''(x) \le 0$ for $x \le 1/2$. Hence, x = 1/2 is an inflection point for f.

- └ 5. Single-Variable Optimization
 - └─ 5.5. Inflection Points

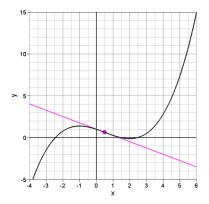


Figure 5-11

- 6. Function of Many Variables
 - └─ 6.1. Functions of Two Variables

6 Functions of Many Variables 6.1 Functions of Two Variables

- For many economic applications, functions with more than one independent (or exogenous) variable are necessary.
- With two independent variables x and y the domain D is not a subset of the x-line but a subset of the x-y-plane.

Definition

A function f of two variables x and y with domain D is a rule that assigns a specified number f(x, y) to each point (x, y) in D.

- Often the value of f at (x, y) is denoted by z, so z = f(x, y).
- z is the dependent (or endogenous) variable.
- Unless otherwise stated, the domain of a function defined by a formula is the largest domain in which the formula gives a meaningful and unique value.

- 6. Function of Many Variables
 - 6.1. Functions of Two Variables

Example

The Cobb-Douglas function (with two independent variables) is defined as

$$f(x,y) = Ax^a y^b$$

with A, a, and b being constants. It is often used to describe a production process in which the inputs x and y are transformed into output z = f(x, y). What happens to the output z when both inputs x and y are doubled? A doubling of x and y leads to

$$f(2x, 2y) = A(2x)^{a}(2y)^{b} = A2^{a}2^{b}x^{a}y^{b}$$

= $2^{a+b}Ax^{a}y^{b} = 2^{a+b}f(x, y)$

If a + b = 1, then a doubling of both inputs x and y leads to a doubling of output z.

- 6. Function of Many Variables
 - └─ 6.1. Functions of Two Variables

Example (continued)

More generally, the Cobb-Douglas function yields

$$f(tx, ty) = A(tx)^{a}(ty)^{b} = At^{a}t^{b}x^{a}y^{b}$$
$$= t^{a+b}Ax^{a}y^{b} = t^{a+b}f(x, y)$$

For example, if a + b = 0.7, then the equation implies that a 10%-increase in inputs (t = 1.1) increases output by

 $1.1^{0.7}f(x,y) - 1^{0.7}f(x,y) = (1.1^{0.7} - 1) f(x,y) = 0.068993 f(x,y)$

This is a 6.8993% increase in output.

6. Function of Many Variables

└─ 6.1. Functions of Two Variables

Definition (Homogeneous Functions)

A function f(x, y) with the property

$$f(tx, ty) = t^q f(x, y)$$
(54)

is called a homogeneous function of degree q.

- 6. Function of Many Variables
 - 6.2. Partial Derivatives with Two Variables

6.2 Partial Derivatives with Two Variables

• For a function y = f(x) the derivative was denoted by

$$\frac{|y|}{|x|}$$
 or $f'(x)$

measuring the function's rate of change as x changes, that is, the number of units that y changes as x changes by one unit.

• For a function z = f(x, y) one may also want to know the function's rate of change as one of the independent variables changes and the other independent variable is kept constant.

- 6. Function of Many Variables
 - 6.2. Partial Derivatives with Two Variables

Example

Consider again the Cobb-Douglas function

$$f(x,y) = Ax^a y^b$$

Changing input x (by Δx) and keeping input y constant changes output by

$$f(x + \Delta x, y) - f(x, y) = A(x + \Delta x)^a y^b - Ax^a y^b$$

= $Ay^b ((x + \Delta x)^a - x^a)$

This says that output increases by $Ay^b ((x + \Delta x)^a - x^a)$ units when x is increased by Δx units while y is kept constant.

- 6. Function of Many Variables
 - 6.2. Partial Derivatives with Two Variables

Definition

- If z = f(x, y), then
 - (i) $\frac{\partial z}{\partial x}$ denotes the derivative of f(x, y) with respect to x when y is held constant;
 - (ii) $\frac{\partial z}{\partial y}$ denotes the derivative of f(x, y) with respect to y when x is held constant.

6. Function of Many Variables

6.2. Partial Derivatives with Two Variables

• The derivatives
$$\frac{\partial z}{\partial x}$$
 and $\frac{\partial z}{\partial y}$

are denoted as the *partial derivatives* of the function z = f(x, y).

Definition

The partial derivatives of the function z = f(x, y) at point (x_0, y_0) are given by the formulas

$$\frac{\partial z}{\partial x} = \lim_{\Delta x \to 0} \frac{f(x_0 + \Delta x, y_0) - f(x_0, y_0)}{\Delta x}$$
$$\frac{\partial z}{\partial y} = \lim_{\Delta y \to 0} \frac{f(x_0, y_0 + \Delta y) - f(x_0, y_0)}{\Delta y}$$

- 6. Function of Many Variables
 - └─ 6.2. Partial Derivatives with Two Variables
 - To find ∂z/∂x, we can think of y as a constant and can differentiate f(x, y) with respect to x as if f were a function only of x.
 - Therefore, the ordinary rules of differentiation can be applied.

Example

The partial derivatives of

$$z = x^3 y + x^2 y^2 + x + y^2$$
 (55)

are

$$\frac{\partial z}{\partial x} = 3x^2y + 2xy^2 + 1$$
$$\frac{\partial z}{\partial y} = x^3 + 2x^2y + 2y$$

- 6. Function of Many Variables
 - └ 6.2. Partial Derivatives with Two Variables

Example

The partial derivatives of

$$z = \frac{xy}{x^2 + y^2}$$

are (applying the quotient rule)

$$\frac{\partial z}{\partial x} = \frac{y (x^2 + y^2) - xy 2x}{(x^2 + y^2)^2} = \frac{y (y^2 - x^2)}{(x^2 + y^2)^2}$$
$$\frac{\partial z}{\partial y} = \frac{x (x^2 - y^2)}{(x^2 + y^2)^2}$$

Mathematics for Economists

- └─ 6. Function of Many Variables
 - 6.2. Partial Derivatives with Two Variables
 - Some of the most common alternative forms of notation for partial derivatives are

$$\frac{\partial z}{\partial x} = \frac{\partial f}{\partial x} = \frac{\partial f(x, y)}{\partial x} = z'_x = f'_x(x, y) = f'_1(x, y)$$
$$\frac{\partial z}{\partial y} = \frac{\partial f}{\partial y} = \frac{\partial f(x, y)}{\partial y} = z'_y = f'_y(x, y) = f'_2(x, y)$$

• The variants with f(x, y) are better suited when we want to emphasize the point (x, y) at which the partial derivative is evaluated.

6. Function of Many Variables

6.2. Partial Derivatives with Two Variables

• If z = f(x, y), then $\partial z / \partial x$ and $\partial z / \partial y$ are called *first-order* partial derivatives.

Definition

Differentiating $\partial z / \partial x$ with respect to x and y generates the second-order partial derivatives

$$\frac{\partial}{\partial x} \left(\frac{\partial z}{\partial x} \right) = \frac{\partial^2 z}{\partial x^2} \quad \text{and} \quad \frac{\partial}{\partial y} \left(\frac{\partial z}{\partial x} \right) = \frac{\partial^2 z}{\partial x \partial y}$$

In the same way, differentiating $\partial z/\partial y$ with respect to x and y generates the second-order partial derivatives

$$rac{\partial}{\partial x}\left(rac{\partial z}{\partial y}
ight) = rac{\partial^2 z}{\partial y \partial x} \qquad ext{and} \qquad rac{\partial}{\partial y}\left(rac{\partial z}{\partial y}
ight) = rac{\partial^2 z}{\partial y^2}$$

- 6. Function of Many Variables
 - 6.2. Partial Derivatives with Two Variables

Example

The first-order partial derivatives of the function (55) were

$$rac{\partial z}{\partial x} = 3x^2y + 2xy^2 + 1$$
 and $rac{\partial z}{\partial y} = x^3 + 2x^2y + 2y$

The second-order partial derivatives are

$$\frac{\partial^2 z}{\partial x^2} = 6xy + 2y^2 \quad \text{and} \quad \frac{\partial^2 z}{\partial x \partial y} = 3x^2 + 4xy$$
$$\frac{\partial^2 z}{\partial y \partial x} = 3x^2 + 4xy \quad \text{and} \quad \frac{\partial^2 z}{\partial y^2} = 2x^2 + 2$$

6. Function of Many Variables

└ 6.2. Partial Derivatives with Two Variables

• For most functions f(x, y) it is true that

$$\frac{\partial^2 z}{\partial x \partial y} = \frac{\partial^2 z}{\partial y \partial x}$$

 Some of the most common alternative forms of notation for second-order partial derivatives are

$$\frac{\partial^2 z}{\partial x^2} = \frac{\partial^2 f}{\partial x^2} = f_{xx}''(x, y) = f_{11}''(x, y)$$
$$\frac{\partial^2 z}{\partial x \partial y} = \frac{\partial^2 f}{\partial x \partial y} = f_{xy}''(x, y) = f_{12}''(x, y)$$

• Also partial derivatives of higher order can be defined.

- 6. Function of Many Variables
 - 6.3. Geometric Representation

6.3 Geometric Representation

- A function z = f(x, y) has a graph which forms a surface in three-dimensional space.
- This space has a x-axis, y-axis, and z-axis.
- These axes are mutually orthogonal (a 90-degree angle between each of them) – see Figure 6-1.
- The arrows point in the positive direction.
- Any point in (three-dimensional) space is represented by ordered triples of real numbers (x, y, z).
- Figure 6-1 shows the point $P = (x_0, y_0, z_0)$.
- Figure 6-2 shows the point P = (-2, 3, -4).

- 6. Function of Many Variables
 - 6.3. Geometric Representation

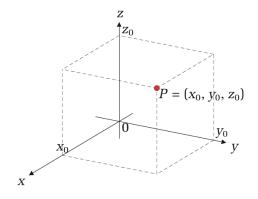
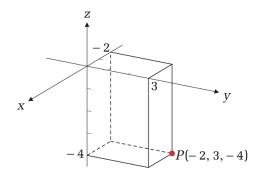


Figure 6-1

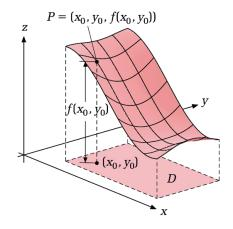
- 6. Function of Many Variables
 - 6.3. Geometric Representation



- 6. Function of Many Variables
 - 6.3. Geometric Representation
 - The equation z = 0 is satisfied by all points in the coordinate plane spanned by the x-axis and the y-axis. This is called the x-y-plane.
 - The x-y-plane is usually thought of as the horizontal plane and the z-axis passes vertically through this plane.
 - The x-y-plane divides the space into two half-spaces, one representing all points with z > 0 (above the x-y-plane) and the other one representing all points with z < 0 (below the x-y-plane).
 - The domain of a function f(x, y) can be viewed as a subset of the x-y-plane.

- └─ 6. Function of Many Variables
 - 6.3. Geometric Representation
 - Suppose z = f(x, y) is defined over a domain D in the x-y-plane.
 - The graph of function f is the set of all points (x, y, f(x, y)) obtained by letting (x, y) "run through" the whole of D.
 - If *f* is a "nice" function, its graph will be a connected surface in the space, like the graph in Figure 6-3.
 - The point $P = (x_0, y_0, f(x_0, y_0))$ on the surface is obtained by letting $f(x_0, y_0)$ be the "height" of f at (x_0, y_0) .

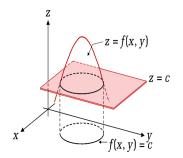
- 6. Function of Many Variables
 - └─ 6.3. Geometric Representation



- └─ 6. Function of Many Variables
 - 6.3. Geometric Representation
 - Sometimes a three-dimensional relationship must be represented in two-dimensional space.
 - For this purpose, topographical maps use level curves or contours connecting points on the map that represent places with the same elevation level.
 - Also for an arbitrary function z = f(x, y) such level curves can be drawn.
 - A level curve corresponding to level z = c is obtained by the intersection of the plane z = c and the graph of f.
 - In Figure 6-4 the function z = f(x, y) represents a cone (indicated by the red arch) and the plane z = c is indicated by the red framed rectangle.

6. Function of Many Variables

- 6.3. Geometric Representation



6.3. Geometric Representation

• This level curve consists of points satisfying the equation

f(x,y)=c

- Finally, the level curve is projected on the x-y-plane.
- This procedure can be done for different levels.
- One obtains a set of level curves projected on the x-y-plane.

Example

Figure 6-5 shows the graph and the level curves corresponding to the function $z = x^2 + y^2$.

- 6. Function of Many Variables
 - 6.3. Geometric Representation

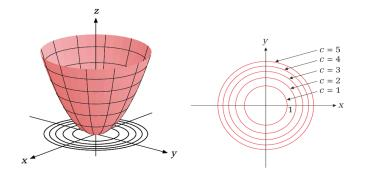


Figure 6-5

- 6. Function of Many Variables
 - 6.3. Geometric Representation

Example

Suppose that the output Y of a firm is produced by the inputs capital K and labour L by the following Cobb-Douglas production function:

$$F(K, L) = AK^a L^b$$

with a + b < 1 and A > 0. Figure 6-6 shows the graph near the origin and the corresponding level curves. In the context of production functions, level curves are called *isoquants*.

- 6. Function of Many Variables
 - └─ 6.3. Geometric Representation

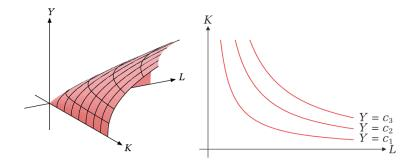


Figure 6-6

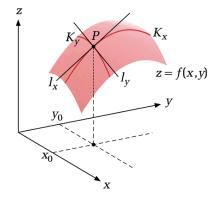
- └─ 6. Function of Many Variables
 - 6.3. Geometric Representation
 - Figure 6-7 depicts the graph of some function z = f(x, y).
 - Keeping y_0 fixed, gives the points on the graph that lie on curve K_y .
 - Keeping instead x_0 fixed, gives the points on the graph that lie on curve K_x .
 - Keeping y_0 and x_0 fixed, gives point P.
 - The partial derivative

$$\frac{\partial f(x_0, y_0)}{\partial x}$$

is the derivative of $z = f(x, y_0)$ with respect to x at the point $x = x_0$, and is therefore the slope of the tangent line I_y to the curve K_y at $x = x_0$.

• This is the "slope of the graph in point *P* when looking in the direction parallel to the positive *x*-axis". It is negative.

- 6. Function of Many Variables
 - 6.3. Geometric Representation



- 6.3. Geometric Representation

• Increasing x above x_0 , the partial derivative

$$\frac{\partial f(x, y_0)}{\partial x}$$

decreases (its absolute value increases).

• Therefore, the second-order partial derivative in point $x = x_0$ is negative:

$$\frac{\partial^2 f(x_0, y_0)}{\partial x^2} < 0$$

• The first- and second-order partial derivatives parallel to the y-axis are

$$\frac{\partial f(x_0, y_0)}{\partial y} > 0 \qquad \text{and} \qquad \frac{\partial^2 f(x_0, y_0)}{\partial y^2} < 0$$

└─ 6.4. A Simple Chain Rule

6.4 A Simple Chain Rule

• Suppose that

$$z = F(x, y)$$

where x and y both are functions of a variable t, with

$$x = f(t)$$
, $y = g(t)$

• Substituting for x and y in z = F(x, y) gives the composite function

$$z = F(f(t), g(t))$$

• The derivative dz/dt measures the rate of change of z with respect to t.

- 6. Function of Many Variables
 - 6.4. A Simple Chain Rule

Rule (Chain Rule for One "Basic" Variable)
When
$$z = F(x, y)$$
 with $x = f(t)$ and $y = g(t)$, then
$$\frac{dz}{dt} = \frac{\partial z}{\partial x}\frac{dx}{dt} + \frac{\partial z}{\partial y}\frac{dy}{dt}$$

- This derivative is called the *total derivative* of *z* with respect to *t*.
- It is the sum of two contributions:

1	contribution of x :	$\frac{\partial z}{\partial x} \frac{\mathrm{d}x}{\mathrm{d}t}$
2	contribution of y :	$\frac{\partial z}{\partial y} \frac{\mathrm{d} y}{\mathrm{d} t}$

6. Function of Many Variables

└─ 6.4. A Simple Chain Rule

Example

The partial derivatives of

$$z = F(x, y) = x^2 + y^3$$
 with $x = t^2$ and $y = 2t$

are

$$\frac{\partial z}{\partial x} = 2x$$
 and $\frac{\partial z}{\partial y} = 3y^2$

Furthermore

$$\frac{\mathrm{d}x}{\mathrm{d}t} = 2t$$
 and $\frac{\mathrm{d}y}{\mathrm{d}t} = 2$

So the total derivative is

$$\frac{dz}{dt} = 2x \cdot 2t + 3y^2 \cdot 2 = 4tx + 6y^2 = 4t^3 + 24t^2$$

└- 6.4. A Simple Chain Rule

Example (continued)

We can verify the chain rule by substituting $x = t^2$ and y = 2t in the formula for F(x, y) and then differentiating with respect to t:

$$z = x^{2} + y^{3} = (t^{2})^{2} + (2t)^{3} = t^{4} + 8t^{3}$$

and therefore

$$\frac{\mathrm{d}z}{\mathrm{d}t} = 4t^3 + 24t^2$$

6.4. A Simple Chain Rule

Example

Consider the Cobb-Douglas agricultural production function

$$Y = F(K, L, T) = AK^a L^b T^c$$

where Y is the size of the harvest, K is capital input, L is labour input, and T is land input. Suppose that K, L, and T are all functions of time t (only one "basic variable"). Then the change in output per unit of time is

$$\frac{\mathrm{d}Y}{\mathrm{d}t} = \frac{\partial Y}{\partial K} \frac{\mathrm{d}K}{\mathrm{d}t} + \frac{\partial Y}{\partial L} \frac{\mathrm{d}L}{\mathrm{d}t} + \frac{\partial Y}{\partial T} \frac{\mathrm{d}T}{\mathrm{d}t}$$

$$= aAK^{a-1}L^b T^c \frac{\mathrm{d}K}{\mathrm{d}t} + bAK^a L^{b-1} T^c \frac{\mathrm{d}L}{\mathrm{d}t} + cAK^a L^b T^{c-1} \frac{\mathrm{d}T}{\mathrm{d}t}$$

$$= a\frac{Y}{K} \frac{\mathrm{d}K}{\mathrm{d}t} + b\frac{Y}{L} \frac{\mathrm{d}L}{\mathrm{d}t} + c\frac{Y}{T} \frac{\mathrm{d}T}{\mathrm{d}t}$$

6.4. A Simple Chain Rule

Example (continued)

Dividing both sides by Y gives

$$\frac{\mathrm{d}Y/\mathrm{d}t}{Y} = a\frac{\mathrm{d}K/\mathrm{d}t}{K} + b\frac{\mathrm{d}L/\mathrm{d}t}{L} + c\frac{\mathrm{d}T/\mathrm{d}t}{T}$$

This is the relative rate of change (percentage change) of output per unit of time.

- 6. Function of Many Variables
 - └─ 6.4. A Simple Chain Rule

Suppose that

$$z = F(x, y)$$

where x and y both are functions of two variables t and s, with

$$x=f(t,s)$$
 , $y=g(t,s)$

• Substituting for x and y in z = F(x, y) gives the composite function

$$z = F(f(t,s),g(t,s))$$

- The partial derivative $\partial z / \partial t$ measures the rate of change of z with respect to t, keeping s fixed.
- The partial derivative ∂z/∂s measures the rate of change of z with respect to s, keeping t fixed.

- 6. Function of Many Variables
 - 6.4. A Simple Chain Rule

Rule (Chain Rule for Two "Basic" Variables)

When
$$z = F(x, y)$$
 with $x = f(t, s)$ and $y = g(t, s)$, then

$$\frac{\partial z}{\partial t} = \frac{\partial z}{\partial x}\frac{\partial x}{\partial t} + \frac{\partial z}{\partial y}\frac{\partial y}{\partial t}$$
$$\frac{\partial z}{\partial s} = \frac{\partial z}{\partial x}\frac{\partial x}{\partial s} + \frac{\partial z}{\partial y}\frac{\partial y}{\partial s}$$

6. Function of Many Variables

└─ 6.4. A Simple Chain Rule

Example

The partial derivatives of

$$z = F(x, y) = x^2 + 2y^2$$
 with $x = t - s^2$ and $y = ts$

are

$$\frac{\partial z}{\partial x} = 2x$$
 and $\frac{\partial z}{\partial y} = 4y$

Furthermore

$$rac{\partial x}{\partial t} = 1, \qquad rac{\partial x}{\partial s} = -2s, \qquad rac{\partial y}{\partial t} = s, \qquad rac{\partial y}{\partial s} = t$$

6. Function of Many Variables

└─ 6.4. A Simple Chain Rule

Example (continued)

Therefore

$$\begin{aligned} \frac{\partial z}{\partial t} &= 2x \cdot 1 + 4y \cdot s = 2(t - s^2) + 4ts^2 \\ &= 2t - 2s^2 + 4ts^2 \\ \frac{\partial z}{\partial s} &= 2x \cdot (-2s) + 4y \cdot t = -4(t - s^2)s + 4t^2s \\ &= -4ts + 4s^3 + 4t^2s \end{aligned}$$

└─ 6.4. A Simple Chain Rule

Suppose that

$$z = F(x_1, ..., x_n)$$

where $x_1, ..., x_n$ are functions of the variables $t_1, ..., t_m$, with

$$x_1 = f_1(t_1, ..., t_m)$$
, ... , $x_n = f_n(t_1, ..., t_m)$

Substituting for x₁, ..., x_n in z = F(x₁, ..., x_n) gives the composite function

$$z = F(f_1(t_1, ..., t_m), ..., f_n(t_1, ..., t_m))$$

• The partial derivative $\partial z / \partial t_j$ measures the rate of change of z with respect to t_j , keeping all basic variables t_i with $i \neq j$ fixed.

- 6. Function of Many Variables
 - 6.4. A Simple Chain Rule

Rule (Chain Rule for Many "Basic" Variables)

When
$$z = F(x_1, ..., x_n)$$
 with

$$x_1 = f_1(t_1, ..., t_m), \quad ... \quad , x_n = f_n(t_1, ..., t_m)$$

then

$$\frac{\partial z}{\partial t_j} = \frac{\partial z}{\partial x_1} \frac{\partial x_1}{\partial t_j} + \frac{\partial z}{\partial x_2} \frac{\partial x_2}{\partial t_j} + \dots + \frac{\partial z}{\partial x_n} \frac{\partial x_n}{\partial t_j} \qquad j = 1, 2, \dots, m$$

- 7. Multivariable Optimization

└─ 7.1. Introduction

7 Multivariable Optimization 7.1 Introduction

- Figure 7-1 shows on the left hand side the difference between an *interior* and a *boundary point* of some set (domain) *S*.
- A set is called *open* if it consists only of interior points.
- If the set contains all its boundary points, it is called a *closed* set.

- └─ 7. Multivariable Optimization
 - $L_{7.1.}$ Introduction

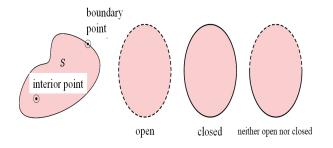


Figure 7-1

Mathematics for Economists - 7. Multivariable Optimization

- └─ 7.1. Introduction
 - The concepts discussed in the context of functions with one independent variable can be applied also in the context of two independent variables.
 - Again, we distinguish between
 - local and global extreme points (maxima and minima)
 - interior and boundary (or end) points
 - stationary and non-stationary points.
 - We start with local extreme points (Section 7.2). Global extreme points are discussed in Section 7.3.

└─ 7.2. Local Extreme Points

7.2 Local Extreme Points

Definition (Stationary Points)

Consider the differentiable function z = f(x, y) defined on a set (or domain) S. An interior point (x_0, y_0) of S is a stationary point, if the point satisfies the two equations

$$\frac{\partial f(x_0, y_0)}{\partial x} = 0, \qquad \frac{\partial f(x_0, y_0)}{\partial y} = 0.$$
 (56)

• In Figure 7-1 ("think of it as part of the Himalaya"), there are three stationary points: *P*, *R*, and *Q*.

└─ 7. Multivariable Optimization

└ 7.2. Local Extreme Points

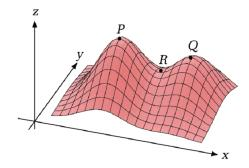


Figure 7-2

└─ 7.2. Local Extreme Points

Definition

The point (x_0, y_0) is said to be a local maximum point of f in set S if $f(x, y) \le f(x_0, y_0)$ for all pairs (x, y) in S that lie sufficiently close to (x_0, y_0) .

- By "sufficiently close" one should think of a "small" circle with centre (x₀, y₀).
- Points P and Q are local maxima.
- Only point *P* is a *global* maximum.
- Point *R* is a so-called *saddle point*. This is not an extreme point (more details later).

- 7. Multivariable Optimization
 - └─ 7.2. Local Extreme Points
 - Every extreme point of a function f(x, y) must belong to one of the following three different sets:
 - (a) an interior point of S that is stationary
 - (b) boundary points of S (if included in S)
 - (c) interior points in S where $\partial f/\partial x$ or $\partial f/\partial y$ does not exist.
 - The following analysis concentrates on variant (a).

- 7. Multivariable Optimization
 - └─ 7.2. Local Extreme Points

Rule (Necessary Condition for a Maximum or Minimum)

A twice differentiable function z = f(x, y) can have a local extreme point (maximum or minimum) at an interior point (x_0, y_0) of S only if this point is a *stationary point*.

- Therefore, the equations (56) are called *first-order conditions* (or FOC's) of a maximum or minimum.
- In Figure 7-3, f attains its largest value (its maximum) at an interior point (x₀, y₀) of S.
- In Figure 7-4, f attains its smallest value (its minimum) at an interior point (x_0, y_0) of S.

- └─ 7. Multivariable Optimization
 - └─ 7.2. Local Extreme Points

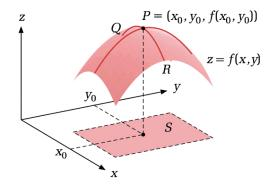


Figure 7-3

└─ 7. Multivariable Optimization

└─ 7.2. Local Extreme Points

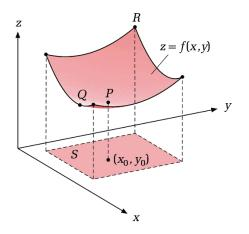


Figure 7-4

- 7. Multivariable Optimization

└─ 7.2. Local Extreme Points

Example

The stationary points of the function

$$f(x, y) = -2x^2 - 2xy - 2y^2 + 36x + 42y - 158$$

must satisfy the first-order conditions

$$\frac{\partial f}{\partial x} = -4x - 2y + 36 = 0$$
$$\frac{\partial f}{\partial y} = -2x - 4y + 42 = 0$$

Multiplying the first condition by -1/2 and adding it to the second condition yields:

- 7. Multivariable Optimization

└─ 7.2. Local Extreme Points

Example (continued)

$$y - 18 - 4y + 42 = 0$$
$$24 = 3y$$
$$y = 8$$

Inserting this result in in the first condition gives

$$-4x - 2 \cdot 8 + 36 = 0$$

 $20 = 4x$
 $x = 5$

This is the only pair of numbers which satisfies both equations. Therefore, (x, y) = (5, 8) is the only candidate for a local (and global) maximum or minimum.

- 7. Multivariable Optimization
 - └─ 7.2. Local Extreme Points
 - Every local extreme point in the interior of set *S* must be stationary.
 - However, not every stationary point in the interior of S is an extreme point.
 - The saddle point R of Figure 7-2 was an example.

Definition

A saddle point (x_0, y_0) is a stationary point with the property that there exist points (x, y) arbitrarily close to (x_0, y_0) with $f(x, y) < f(x_0, y_0)$, and there also exist such points with $f(x, y) > f(x_0, y_0)$.

• Figure 7-5 shows another example. This is the graph of the function $f(x, y) = x^2 - y^2$.

└─ 7. Multivariable Optimization

└─ 7.2. Local Extreme Points

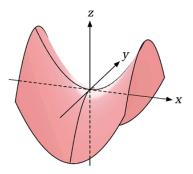


Figure 7-5

└─ 7.2. Local Extreme Points

Example

The first-order derivatives of the function $f(x, y) = x^2 - y^2$ are

$$\frac{\partial f}{\partial x} = 2x$$
 and $\frac{\partial f}{\partial y} = -2y$

Therefore (0,0) is a stationary point. Moreover, f(0,0) = 0 and for points in the neighbourhood of (0,0) the function f(x,0) takes positive values and the function f(0, y) takes negative values. Therefore, (0,0) is a saddle point.

- Stationary points of a function are either
 - local maximum points,
 - local minimum points,
 - or saddle points.

Mathematics for Economists

- 7. Multivariable Optimization
 - └─ 7.2. Local Extreme Points
 - For deciding whether a stationary point is a maximum, minimum, or saddle point, we must study the two direct second-order partial derivatives

$$\frac{\partial^2 f}{\partial x^2}$$
 and $\frac{\partial^2 f}{\partial y^2}$ (57)

and the two cross second-order partial derivatives

$$\frac{\partial^2 f}{\partial x \partial y} \quad \text{and} \quad \frac{\partial^2 f}{\partial y \partial x} \tag{58}$$

- 7. Multivariable Optimization
 - └─ 7.2. Local Extreme Points

Rule (Test for Local Extrema)

Suppose f(x, y) is a twice differentiable function in a domain S, and let (x_0, y_0) be an interior stationary point of S. (a) If

$$\frac{\partial^2 f}{\partial y^2} \frac{\partial^2 f}{\partial x^2} - \left(\frac{\partial^2 f}{\partial x \partial y}\right)^2 < 0$$

then (x_0, y_0) is a saddle point. (b) If

$$\frac{\partial^2 f}{\partial y^2} \frac{\partial^2 f}{\partial x^2} - \left(\frac{\partial^2 f}{\partial x \partial y}\right)^2 = 0$$

then (x_0, y_0) could be a local maximum, a local minimum, or a saddle point.

└─ 7.2. Local Extreme Points

Rule (continued)

(c) If

$$\frac{\partial^2 f}{\partial y^2} \frac{\partial^2 f}{\partial x^2} - \left(\frac{\partial^2 f}{\partial x \partial y}\right)^2 > 0 \quad \text{and} \quad \frac{\partial^2 f}{\partial x^2} < 0$$
(59)

then (x_0, y_0) is a (strict) local maximum point [Note that (59) automatically implies that $\partial^2 f / \partial y^2 < 0$]. (d) If

$$\frac{\partial^2 f}{\partial y^2} \frac{\partial^2 f}{\partial x^2} - \left(\frac{\partial^2 f}{\partial x \partial y}\right)^2 > 0 \qquad \text{and} \qquad \frac{\partial^2 f}{\partial x^2} > 0$$

then (x_0, y_0) is a (strict) local minimum point.

└─ 7. Multivariable Optimization

└─ 7.2. Local Extreme Points

Example

The first-order conditions of the former example

$$f(x, y) = -2x^2 - 2xy - 2y^2 + 36x + 42y - 158$$

were

$$\frac{\partial f}{\partial x} = -4x - 2y + 36 = 0$$
 and $\frac{\partial f}{\partial y} = -2x - 4y + 42 = 0$

leading to the stationary point (x, y) = (5, 8). The second-order derivatives of all points (x, y) are

$$\frac{\partial^2 f}{\partial x^2} = -4$$
, $\frac{\partial^2 f}{\partial y^2} = -4$, $\frac{\partial^2 f}{\partial x \partial y} = -2$ and $\frac{\partial^2 f}{\partial y \partial x} = -2$

- 7. Multivariable Optimization

└─ 7.2. Local Extreme Points

Example (continued)

Since

$$\frac{\partial^2 f}{\partial x^2} \cdot \frac{\partial^2 f}{\partial y^2} - \left(\frac{\partial^2 f}{\partial x \partial y}\right)^2 = 16 - 4 = 12 \ge 0$$

and

$$rac{\partial^2 f}{\partial x^2}=-4<0, \quad rac{\partial^2 f}{\partial y^2}=-4<0$$

the stationary point (x, y) = (5, 8) is a maximum.

└─ 7.3. Global Extreme Points

7.3 Global Extreme Points

 At most one of the local extreme points is a global maximum and at most one of the local extreme points is a global minimum.

Definition (Convex Set)

A set S in the x-y-plane is convex if, for each pair of points P and Q in S, all the line segment between P and Q lies in S.

- The set S in Figures 7-3 and 7-4 is convex.
- For deciding whether a differentiable function f(x) was concave or convex we studied the second-order derivatives.

└─ 7.3. Global Extreme Points

• For deciding whether a differentiable function z = f(x, y) is concave or convex we must study the two direct second-order partial derivatives

$$\frac{\partial^2 f}{\partial x^2}$$
 and $\frac{\partial^2 f}{\partial y^2}$

and the two cross second-order partial derivatives

$$\frac{\partial^2 f}{\partial x \partial y}$$
 and $\frac{\partial^2 f}{\partial y \partial x}$

└─ 7.3. Global Extreme Points

Definition (Concave or Convex Function)

A twice differentiable function z = f(x, y) is denoted as *concave*, if it satisfies throughout a convex set S the conditions

$$rac{\partial^2 f}{\partial x^2} \leq 0, \quad rac{\partial^2 f}{\partial y^2} \leq 0, \quad ext{and} \quad rac{\partial^2 f}{\partial x^2} \cdot rac{\partial^2 f}{\partial y^2} - \left(rac{\partial^2 f}{\partial x \partial y}
ight)^2 \geq 0,$$

and it is denoted as $\mathit{convex},$ if it satisfies throughout a convex set S the conditions

$$\frac{\partial^2 f}{\partial x^2} \geq 0, \quad \frac{\partial^2 f}{\partial y^2} \geq 0, \quad \text{and} \quad \frac{\partial^2 f}{\partial x^2} \cdot \frac{\partial^2 f}{\partial y^2} - \left(\frac{\partial^2 f}{\partial x \partial y}\right)^2 \geq 0.$$

└─ 7.3. Global Extreme Points

• Figure 7-3 shows a function f(x, y) that is concave in S and Figure 7-4 a function that is convex.

Rule (Sufficient Conditions for a Maximum or Minimum)

Suppose that (x_0, y_0) is an interior stationary point for function f(x, y) defined in a convex set S.

- The point (x₀, y₀) is a (global) maximum point for f(x, y) in S, if f(x, y) is concave.
- The point (x_0, y_0) is a (global) minimum point for f(x, y) in S, if f(x, y) is convex.

- 7. Multivariable Optimization

└─ 7.3. Global Extreme Points

Example

In the previous example,

$$f(x, y) = -2x^2 - 2xy - 2y^2 + 36x + 42y - 158$$

we had

$$\frac{\partial^2 f}{\partial x^2} \cdot \frac{\partial^2 f}{\partial y^2} - \left(\frac{\partial^2 f}{\partial x \partial y}\right)^2 = 16 - 4 = 12 \ge 0$$

and

$$\frac{\partial^2 f}{\partial x^2} = -4 < 0, \quad \frac{\partial^2 f}{\partial y^2} = -4 < 0$$

Therefore, the function is concave and the stationary point (x, y) = (5, 8) is a global maximum.

- 8. Constrained Optimization

└─ 8.1. Introduction

8 Constrained Optimization 8.1 Introduction

- Consider a consumer who chooses how much of the income *m* to spend on a good *x* whose price is *p*, and how much to leave for expenditure *y* on other goods.
- The consumer faces the budget constraint

$$px + y = m$$

• Suppose that the preferences are represented by the utility function

• In mathematical terms, the consumer's *constrained maximization problem* can be expressed as

 $\max u(x, y)$ subject to px + y = m

Mathematics for Economists
- 8. Constrained Optimization
└─ 8.1. Introduction

- This simple problem can be transformed into an unconstrained maximization problem.
- Replace in u(x, y) the variable y by m px and then maximize this new function

$$h(x) = u(x, m - px)$$

with respect to x.

- 8. Constrained Optimization

∟ 8.1. Introduction

Example (Consumer Theory)

Suppose that the utility function is

$$u(x,y) = xy \tag{60}$$

and the budget constraint

$$2x + y = 100$$
 (61)

Solving the budget constraint for y gives

$$y = 100 - 2x$$

Inserting in the utility function (60) gives

$$u(x, 100 - 2x) = x(100 - 2x) = 100x - 2x^{2}$$

- 8. Constrained Optimization

∟ 8.1. Introduction

Example (continued)

Differentiating this condition with respect to x gives the first-order condition

$$u'(x) = 100 - 4x = 0$$

Solving for x gives

$$x = 25$$

and therefore,

$$y = 100 - 2 \cdot 25 = 50$$

Notice that u''(x) = -4 for all x. Therefore, x = 25 is a maximum.

Mathematics for Economists 8. Constrained Optimization └─ 8.1. Introduction

- However, this substitution method is sometimes difficult or even impossible.
- In such cases the *Lagrange multiplier method* is widely used in economics.

- 8. Constrained Optimization
 - └─ 8.2. The Lagrange Multiplier Method

8.2 The Lagrange Multiplier Method

• Suppose that a function f(x, y) is to be maximized, where x and y are restricted to satisfy

$$g(x, y) = c \tag{62}$$

• This can be written as

$$\max f(x, y)$$
 subject to $g(x, y) - c = 0$ (63)

• The problem is illustrated in Figure 8-1 for some concave function f(x, y) and some nonlinear constraint g(x, y) = c.

- 8. Constrained Optimization
 - └─ 8.2. The Lagrange Multiplier Method

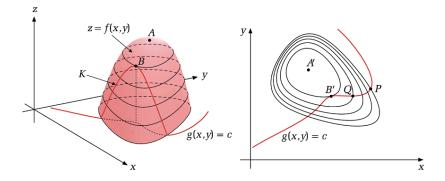


Figure 8-1

- 8. Constrained Optimization
 - 8.2. The Lagrange Multiplier Method
 - The left hand side diagram shows that the unrestricted maximum is at point *A*.
 - However, the constraint (red and dotted black line in the x-y-plane) implies that only the (x, y)-points on the dotted black line are relevant.
 - The restricted maximum value is at point *B*.
 - The right hand side shows the same problem with level curves and the constraint again as a red line.
 - Only the *x*-*y*-combinations on this red line are available.
 - The highest level curve is reached in point B' which corresponds to point B in the left hand diagram.

8. Constrained Optimization

└─ 8.2. The Lagrange Multiplier Method

• The Lagrange multiplier method proceeds in three steps.

Rule

(i) The Lagrange multiplier method introduces a Lagrange multiplier, often denoted by λ , and defines the Lagrangian \mathcal{L} by

$$\mathcal{L}(x, y) = f(x, y) - \lambda (g(x, y) - c)$$

The Lagrange multiplier λ should be considered as a constant.

- 8. Constrained Optimization
 - └─ 8.2. The Lagrange Multiplier Method

Rule (continued)

(ii) Differentiate \mathcal{L} with respect to x and y, and equate the partial derivatives to 0:

$$\frac{\partial \mathcal{L}(x, y)}{\partial x} = \frac{\partial f(x, y)}{\partial x} - \lambda \frac{\partial g(x, y)}{\partial x} = 0 (64)$$
$$\frac{\partial \mathcal{L}(x, y)}{\partial y} = \frac{\partial f(x, y)}{\partial y} - \lambda \frac{\partial g(x, y)}{\partial y} = 0 (65)$$

- (iii) Solve the equations (64) and (65) and the constraint
 (62) simultaneously for the three unknowns x, y, and
 λ. These triples (x, y, λ) are the solution candidates, at least one of which solves the problem.
- The conditions (64), (65), and (62) are called the *first-order* conditions for problem (63).

8. Constrained Optimization

└─ 8.2. The Lagrange Multiplier Method

Example (Consumer Theory)

Consider again the utility function (60) and the budget constraint (61). The Lagrangian is

$$\mathcal{L}(x, y) = xy - \lambda \left(2x + y - 100\right)$$

The first order conditions are

$$\frac{\partial \mathcal{L}(x,y)}{\partial x} = y - \lambda 2 = 0$$
(66)

$$\frac{\partial \mathcal{L}(x,y)}{\partial y} = x - \lambda = 0$$
(67)

$$2x + y - 100 = 0 \tag{68}$$

- 8. Constrained Optimization

└─ 8.2. The Lagrange Multiplier Method

Example (continued)

(66) and (67) imply that

$$y = 2\lambda$$

 $x = \lambda$

Inserting these results in (68) gives

$$2\lambda + 2\lambda = 100$$

and therefore

$$\lambda = 25$$
, $x = 25$, and $y = 50$

These are the same results as those derived with the unconstrained maximization.

- 8. Constrained Optimization

└─ 8.2. The Lagrange Multiplier Method

 Using in the Lagrangian +λ instead of -λ does not change the results for x and y. Only the sign of λ changes.

Example (Consumer Theory)

Consider again the previous example and use the Lagrangian

$$\mathcal{L}(x, y) = xy + \lambda (2x + y - 100)$$

The first order conditions are

$$\frac{\partial \mathcal{L}(x,y)}{\partial x} = y + \lambda 2 = 0$$
(69)

$$\frac{\partial \mathcal{L}(x,y)}{\partial y} = x + \lambda = 0 \tag{70}$$

$$2x + y - 100 = 0 \tag{71}$$

- 8. Constrained Optimization

└─ 8.2. The Lagrange Multiplier Method

Example (continued)

(69) and (70) imply that

$$y = -2\lambda$$
$$x = -\lambda$$

Inserting these results in (71) gives

$$-2\lambda + (-2\lambda) = 100$$

and therefore

$$\lambda = -25$$
, $x = 25$, and $y = 50$

These are the same results as those derived with $-\lambda$ in the Lagrangian.

8. Constrained Optimization

└─ 8.2. The Lagrange Multiplier Method

Example (Production Theory)

A firm intends to produce 30 units of output as cheaply as possible. By using K units of capital and L units of labour, it can produce $\sqrt{K} + L$ units of output. Suppose the price of capital is 1 euro and the price of labour is 20 euro. The firm's problem is

min
$$(K + 20L)$$
 subject to $\sqrt{K} + L = 30$ (72)

The Lagrangian is

$$\mathcal{L}(K,L) = K + 20L - \lambda \left(K^{1/2} + L - 30\right)$$

8. Constrained Optimization

└─ 8.2. The Lagrange Multiplier Method

Example (continued)

The first-order conditions are

$$\frac{\partial \mathcal{L}(K,L)}{\partial K} = 1 - \lambda(1/2)K^{-(1/2)} = 0$$
(73)

$$\frac{\partial \mathcal{L}(K,L)}{\partial L} = 20 - \lambda = 0 \tag{74}$$

$$K^{1/2} + L - 30 = 0 \tag{75}$$

(74) gives

$$\lambda = 20 \tag{76}$$

Inserted in (73) yields

$$1 = \frac{20}{2\sqrt{K}}$$

- 8. Constrained Optimization

└─ 8.2. The Lagrange Multiplier Method

Example (continued)

Therefore,

$$\sqrt{K} = 10 \tag{77}$$

(77) implies that K = 100. Inserting (77) in (75) gives

L = 20

The associated cost is

 $1 \cdot K + 20 \cdot L = 1 \cdot 100 + 20 \cdot 20 = 500$

8. Constrained Optimization

└─ 8.2. The Lagrange Multiplier Method

Example (Consumer Theory)

A consumer who has a Cobb-Douglas utility function $u(x, y) = Ax^a y^b$ faces the budget constraint px + qy = m, where A, a, b, p, and q are positive constants. The consumer's problem is

 $\max Ax^a y^b \quad \text{subject to} \quad px + qy = m$

The Lagrangian is

$$\mathcal{L}(x, y) = Ax^{a}y^{b} - \lambda (px + qy - m)$$

Therefore, the first-order conditions are

$$\partial \mathcal{L}(x, y) / \partial x = Aax^{a-1}y^b - \lambda p = 0$$
 (78)

$$\partial \mathcal{L}(x, y) / \partial y = A x^a b y^{b-1} - \lambda q = 0$$
 (79)

$$px + qy - m = 0 \tag{80}$$

289 / 382

- 8. Constrained Optimization

└─ 8.2. The Lagrange Multiplier Method

Example (continued)

Solving (78) and (79) for λ yields

$$\lambda = \frac{Aax^{a-1}y^b}{p} = \frac{Aax^{a-1}y^{b-1}y}{p}$$
$$\lambda = \frac{Ax^aby^{b-1}}{q} = \frac{Ax^{a-1}xby^{b-1}}{q}$$

Setting the right hand sides equal and cancelling the common factor $Ax^{a-1}y^{b-1}$ gives

$$\frac{ay}{p} = \frac{xb}{q}$$

and therefore

$$qy = px - \frac{b}{a}$$

- 8. Constrained Optimization

└─ 8.2. The Lagrange Multiplier Method

Example (continued)

Inserting this result in (80) yields

$$px + px \frac{b}{a} = m$$

Rearranging gives

$$px = rac{a}{a+b}m$$

Dividing by p yields the following "demand function"

$$x = \frac{a}{a+b}m \cdot \frac{1}{p}$$

8. Constrained Optimization

└─ 8.2. The Lagrange Multiplier Method

Example (continued)

Inserting

$$px = qy \frac{a}{b}$$

in (80) gives

$$qy\frac{a}{b} + qy = m$$
$$qy = \frac{b}{a+b}m$$

and therefore the "demand function"

$$y = \frac{b}{a+b}m \cdot \frac{1}{q}$$

8. Constrained Optimization

└─ 8.2. The Lagrange Multiplier Method

Example (continued)

Suppose that A = 10, a = 0.4, b = 0.8, p = 2, q = 4, and m = 1200. That is, the utility function is $u(x, y) = 10x^{0.4}y^{0.8}$ and the budget constraint is 2x + 4y = 1200. Then our previous results yield the expenditure on x,

$$2x=rac{a}{a+b}m=rac{0.4}{1.2}$$
1200 $=$ 400 ,

and on y,

$$4y = \frac{b}{a+b}m = \frac{0.8}{1.2}1200 = 800$$
.

Therefore, the utility maximizing consumption quantities (demands) are x = 200 and y = 200.

- 8. Constrained Optimization

- 8.3. Interpretation of the Lagrange Multiplier

8.3 Interpretation of the Lagrange Multiplier

• Consider the maximization problem

 $\max f(x, y)$ subject to g(x, y) - c = 0

Rule

In a maximization problem with $f'_x > 0$ and $f'_y > 0$, the Lagrange multiplier λ indicates the change in the maximum value of f(x, y) when the constraint g(x, y) - c = 0 is relaxed (strengthened) by one unit, that is, when c is increased (decreased) by one unit.

- 8. Constrained Optimization

8.3. Interpretation of the Lagrange Multiplier

• Consider the minimization problem

 $\min f(x, y)$ subject to g(x, y) - c = 0

Rule

In a minimization problem with $f'_x > 0$ and $f'_y > 0$, the Lagrange multiplier λ indicates the change in the minimum value of f(x, y) when the constraint g(x, y) - c = 0 is strengthened (relaxed) by one unit, that is, when c is increased (decreased) by one unit.

- 8. Constrained Optimization

8.3. Interpretation of the Lagrange Multiplier

Example (Production Theory)

In a previous example, the problem (72) and the corresponding Lagrangian

$$\mathcal{L}\left(\mathcal{K},L
ight)=\mathcal{K}+20L-\lambda\left(\mathcal{K}^{1/2}+L-30
ight)$$

was considered. The solution was K = 100, L = 20, $\lambda = 20$, and the resulting cost was 500. What is the change in the minimum cost if, instead of 30 units, 31 units are produced (constraint is strengthened)? The new constraint is

$$K^{1/2} + L = 31$$

Again, (74) yields $\lambda = 20$ and (73) yields $K^{1/2} = 10$. Therefore, K = 100 and L = 21. This implies that the cost increases by one labour unit, that is, by 20 euro. Notice that $\lambda = 20!$

- 8. Constrained Optimization
 - └─ 8.4. Several Solution Candidates

8.4 Several Solution Candidates

- The first-order conditions are necessary conditions for a solution that satisfies the restriction and is in the interior of the domain of (x, y).
- For determining whether the solution is a maximum or a minimum, some ad hoc methods often help.
- These methods are also useful when several solution candidates exist.

- 8. Constrained Optimization
 - └─ 8.4. Several Solution Candidates

Example

The Langrangian associated with the problem

max(min)
$$f(x, y) = x^2 + y^2$$

subject to $g(x, y) = x^2 + xy + y^2 = 3$

is

$$\mathcal{L}(x, y) = x^2 + y^2 - \lambda (x^2 + xy + y^2 - 3)$$

and the first-order conditions are

$$\frac{\partial \mathcal{L}(x,y)}{\partial x} = 2x - \lambda (2x + y) = 0$$
(81)

$$\frac{\partial \mathcal{L}(x, y)}{\partial y} = 2y - \lambda (x + 2y) = 0$$
(82)

 $x^2 + xy + y^2 - 3 = 0$ (83)

- 8. Constrained Optimization

└─ 8.4. Several Solution Candidates

Example (continued)

For y = -2x, (81) yields x = 0, but (83) yields

$$x^{2} + x(-2x) + (2x)^{2} - 3 = x^{2} - 2x^{2} + 4x^{2} - 3 = 3x^{2} - 3 = 0$$

and therefore, $x = \pm 1$. However, this is a contradiction to x = 0. Therefore y = -2x is not a solution. Solving (81) for λ yields

$$\lambda = \frac{2x}{2x+y}$$
 (provided $y \neq -2x$)

Inserting this value in (82) gives

$$2y - \frac{2x}{2x + y} (x + 2y) = 0$$

$$2y (2x + y) = 2x (x + 2y)$$

$$y^{2} = x^{2}$$

- 8. Constrained Optimization

└─ 8.4. Several Solution Candidates

Example (continued)

Therefore we get

$$y = \pm x$$

Suppose y = x. Then (83) yields $x^2 = 1$, so x = 1 or x = -1. This gives the two solution candidates (x, y) = (1, 1) and (x, y) = (-1, -1), with $\lambda = 2/3$.

Suppose y = -x. Then (83) yields $x^2 = 3$, so $x = \sqrt{3}$ or $x = -\sqrt{3}$. This gives the two solution candidates $(x, y) = (\sqrt{3}, -\sqrt{3})$ and $(x, y) = (-\sqrt{3}, \sqrt{3})$, with $\lambda = 2$.

8. Constrained Optimization

└─ 8.4. Several Solution Candidates

Example (continued)

This leaves the four solutions

$$f(1,1) = f(-1,-1) = 2$$

and

$$f(\sqrt{3}, -\sqrt{3}) = f(-\sqrt{3}, \sqrt{3}) = 6$$

Graphically, f(x, y) is a "bowl standing" on the origin and the constraint g(x, y) = c is an ellipse around the origin. The points furthest away are the maximum points. Here, these are the points $(\sqrt{3}, -\sqrt{3})$ and $(-\sqrt{3}, \sqrt{3})$. The points closest to the origin are the minimum points. Here, these are the points (1, 1) and (-1, -1), see Figure 8-2.

- 8. Constrained Optimization
 - └─ 8.4. Several Solution Candidates

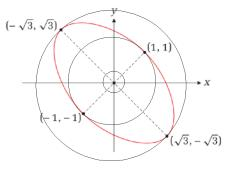


Figure 8-2

- 8. Constrained Optimization

└─ 8.5. More Than One Constraint

8.5 More Than One Constraint

• Suppose that the maximization problem is

$$\max f(x_1, ..., x_n) \qquad \text{subject to} \qquad \begin{cases} g_1(x_1, ..., x_n) = c_1 \\ \vdots \\ g_m(x_1, ..., x_n) = c_m \end{cases}$$

.

- With each constraint a separate Lagrange multiplier (λ₁, ..., λ_m) is associated.
- The corresponding Lagrangian is

$$\mathcal{L}(x_1,...,x_n) = f(x_1,...,x_n) - \sum_{j=1}^m \lambda_j (g_j(x_1,...,x_n) - c_j)$$

Mathematics for Economists

- 8. Constrained Optimization
 - └─ 8.5. More Than One Constraint
 - The solution can be derived from the *n* + *m* first-order conditions:

$$\frac{\partial \mathcal{L}(x_1, \dots, x_n)}{\partial x_1} = \frac{\partial f(x_1, \dots, x_n)}{\partial x_1} - \sum_{j=1}^m \lambda_j \frac{\partial g_j(x_1, \dots, x_n)}{\partial x_1} = 0$$

$$\vdots$$

$$\frac{\partial \mathcal{L}(x_1, \dots, x_n)}{\partial x_n} = \frac{\partial f(x_1, \dots, x_n)}{\partial x_n} - \sum_{j=1}^m \lambda_j \frac{\partial g_j(x_1, \dots, x_n)}{\partial x_n} = 0$$

$$g_1(x_1, \dots, x_n) = c_1$$

$$\vdots$$

$$g_m(x_1, \dots, x_n) = c_m$$

- 8. Constrained Optimization
 - └─ 8.5. More Than One Constraint

Example

The Lagrangian of the problem

min
$$f(x, y, z) = x^2 + y^2 + z^2$$
 subject to
 $\begin{cases} x + 2y + z = 30 \\ 2x - y - 3z = 10 \end{cases}$

is

$$\mathcal{L}(x, y, z) = x^{2} + y^{2} + z^{2}$$

- $\lambda_{1} (x + 2y + z - 30)$
- $\lambda_{2} (2x - y - 3z - 10)$

- 8. Constrained Optimization

└─ 8.5. More Than One Constraint

Example

The associated first-order conditions are

$$\frac{\partial \mathcal{L}(x, y, z)}{\partial x} = 2x - \lambda_1 - 2\lambda_2 = 0$$
(84)

$$\frac{\partial \mathcal{L}(x, y, z)}{\partial y} = 2y - 2\lambda_1 + \lambda_2 = 0$$
(85)

$$\frac{\partial \mathcal{L}(x, y, z)}{\partial z} = 2z - \lambda_1 + 3\lambda_2 = 0$$
(86)

$$x + 2y + z - 30 = 0$$
 (87)

$$2x - y - 3z - 10 = 0$$
 (88)

Solving (84) for λ_1 yields

$$\lambda_1 = 2x - 2\lambda_2 \tag{89}$$

- 8. Constrained Optimization

∟ 8.5. More Than One Constraint

Example (continued)

Inserting this value in (85) gives

$$2y - 2(2x - 2\lambda_2) + \lambda_2 = 0$$

$$5\lambda_2 = 4x - 2y$$

$$\lambda_2 = \frac{4x - 2y}{5}$$
(90)

Inserting this solution in (89) gives

$$\lambda_1 = 2x - 2\frac{4x - 2y}{5} = \frac{2x + 4y}{5} \tag{91}$$

- 8. Constrained Optimization

└─ 8.5. More Than One Constraint

Example (continued)

Inserting the expressions for λ_1 and λ_2 into (86) gives

$$2z - \frac{2x + 4y}{5} + 3\frac{4x - 2y}{5} = 0$$

$$2z + 2x - 2y = 0$$

$$z + x - y = 0$$
 (92)

(92) gives

$$y = z + x \tag{93}$$

Using this result in (87) yields

$$3y - 30 = 0$$

 $y = 10$ (94)

- 8. Constrained Optimization

└─ 8.5. More Than One Constraint

Example (continued)

Then (93) implies that

$$z = 10 - x \tag{95}$$

Inserting (94) and (95) in (88) gives

$$2x - 10 - 3(10 - x) - 10 = 0$$

-50 + 5x = 0
x = 10 (96)

Inserting this result in (95) yields

$$z = 0$$

- 8. Constrained Optimization

∟ 8.5. More Than One Constraint

Example (continued)

Inserting the results for x, y, and z in (90) and (91) gives

$$\lambda_2 = \frac{4 \cdot 10 - 2 \cdot 10}{5} = 4$$
$$\lambda_1 = \frac{2 \cdot 10 + 4 \cdot 10}{5} = 12$$

8. Constrained Optimization

└─ 8.5. More Than One Constraint

Example (continued)

An easier alternative method to solve this particular problem is to reduce it to a one-variable optimization problem. The constraints are

$$x + 2y + z = 30$$
 (97)

$$2x - y - 3z = 10$$
 (98)

Multiplying (97) by 2 and then subtracting (98) from the resulting condition yields

$$(2x + 4y + 2z) - (2x - y - 3z) = 60 - 10$$

$$5y + 5z = 50$$

$$y = 10 - z$$
(99)

- 8. Constrained Optimization

└─ 8.5. More Than One Constraint

Example (continued)

Inserting this result in (98) gives

$$2x - (10 - z) - 3z = 10$$

$$2z = 2x - 20$$

$$z = x - 10$$
 (100)

Inserting (100) in (99) gives

$$y = 10 - (x - 10) = 20 - x \tag{101}$$

Inserting (100) and (101) in f(x, y, z) gives

$$h(x) = x^{2} + (20 - x)^{2} + (x - 10)^{2}$$

= 3x^{2} - 60x + 500

8. Constrained Optimization

└─ 8.5. More Than One Constraint

Example (continued)

The first-order condition is

$$h'(x) = 6x - 60 = 0$$

 $x = 10$

The second-order derivative is

$$h''(x)=6$$

Therefore, h(x) is convex and x = 10 is a minimum. Inserting x = 10 in (100) and (101) yields z = 0 and y = 10. This is the same solution as in the constrained optimization.

9. Matrix Algebra

9.1. Basic Concepts

9 Matrix Algebra 9.1 Basic Concepts

Definition (Matrix)

The *matrix* **A**

- is a rectangular array of real numbers a_{ij} (i = 1, 2, ..., Z; j = 1, 2, ..., S)
- that has Z rows and S columns, and therefore, $Z \cdot S$ elements

$$\mathbf{A} = \begin{bmatrix} a_{11} & a_{12} & \cdots & a_{1S} \\ a_{21} & a_{22} & \cdots & a_{2S} \\ \vdots & \vdots & \ddots & \vdots \\ a_{Z1} & a_{Z2} & \cdots & a_{ZS} \end{bmatrix}$$

- The matrix **A** is called a matrix of *order* $(Z \times S)$ or simply a $(Z \times S)$ -matrix.
- A real number can be interpreted as a (1×1) -matrix.
- Such a matrix is called a *scalar*.
- A matrix with only one row is a row vector.

$$\mathbf{a} = \begin{bmatrix} a_1 & a_2 & \cdots \end{bmatrix}$$

• A matrix with only one column is a column vector:

$$\mathbf{b} = \begin{bmatrix} b_1 \\ b_2 \\ \vdots \end{bmatrix}$$

Mathematics for Economists
9. Matrix Algebra
9.1. Basic Concepts

- A quadratic matrix is a matrix with Z = S.
- The elements *a*₁₁, *a*₂₂...*a*_{ZZ} are called the *main diagonal* of a quadratic matrix:

$$\mathbf{A} = \begin{bmatrix} a_{11} & a_{12} & \cdots & a_{1Z} \\ a_{21} & a_{22} & \cdots & a_{2Z} \\ \vdots & \vdots & \ddots & \vdots \\ a_{Z1} & a_{Z2} & \cdots & a_{ZZ} \end{bmatrix}$$

• If for all elements of a quadratic matrix it is true that $a_{ij} = a_{ji}$, then we speak of a *symmetric matrix*:

$$\mathbf{A} = \begin{bmatrix} a & e & f & g \\ e & b & h & i \\ f & h & c & j \\ g & i & j & d \end{bmatrix}$$

• A *diagonal matrix* is a special case of a symmetric matrix. All its elements except those of the main diagonal are 0:

$$\mathbf{A} = \begin{bmatrix} a & 0 & 0 & 0 \\ 0 & b & 0 & 0 \\ 0 & 0 & c & 0 \\ 0 & 0 & 0 & d \end{bmatrix}$$

• A diagonal matrix with $a_{11} = a_{22} = ... = a_{ZZ}$ is a scalar matrix:

$$\mathbf{A} = \begin{bmatrix} 3 & 0 & 0 & 0 \\ 0 & 3 & 0 & 0 \\ 0 & 0 & 3 & 0 \\ 0 & 0 & 0 & 3 \end{bmatrix}$$

• A scalar matrix with $a_{11} = a_{22} = ... = a_{ZZ} = 1$ is an *identity matrix*:

$$\mathbf{A} = \begin{bmatrix} 1 & 0 & 0 & 0 \\ 0 & 1 & 0 & 0 \\ 0 & 0 & 1 & 0 \\ 0 & 0 & 0 & 1 \end{bmatrix} = \mathbf{I}_4$$

Mathematics for Economists 9. Matrix Algebra 9.1. Basic Concepts

• When all the elements below the main diagonal are 0, then this is an *upper triangular matrix*:

$$\mathbf{A} = \left[\begin{array}{rrrr} 1 & 7 & 2 \\ 0 & 3 & 9 \\ 0 & 0 & 5 \end{array} \right]$$

• When all elements above the main diagonal are 0, then this is a *lower triangular matrix*.

Mathematics for Economists └─ 9. Matrix Algebra └─ 9.1. Basic Concepts

• A matrix consisting only of zeros is called a zero matrix:

$$\mathbf{A} = \left[\begin{array}{ccc} 0 & 0 & 0 \\ 0 & 0 & 0 \\ 0 & 0 & 0 \end{array} \right] = \mathbf{0}_3$$

• A column vector of zeros is denoted by

$$\mathbf{a} = \begin{bmatrix} 0\\0\\0 \end{bmatrix} = \mathbf{o}$$

• A row vector of zeros is denoted by

$$\mathbf{b} = \begin{bmatrix} 0 & 0 & 0 \end{bmatrix} = \mathbf{o}'$$

9.1. Basic Concepts

Definition (Transposition)

The *transposition* of a matrix is the transformation of a $(S \times Z)$ -matrix into a $(Z \times S)$ -matrix by exchanging the rows with the columns.

Example $\mathbf{A} = \begin{bmatrix} a & b & c \\ d & e & f \end{bmatrix} \qquad \Rightarrow \qquad \mathbf{A}' = \begin{bmatrix} a & d \\ b & e \\ c & f \end{bmatrix}$

Mathematics	for	Economists
1		

└ 9.1. Basic Concepts

Rule

$$(\mathbf{A}')' = \mathbf{A}$$

• Also vectors can be transposed:

$$\mathbf{a} = \begin{bmatrix} a & b & c \end{bmatrix} \Rightarrow \mathbf{a}' = \begin{bmatrix} a \\ b \\ c \end{bmatrix}$$

9.2. Computing with Matrices

9.2 Computing with Matrices

 Two matrices **A** and **B** are identical (**A** = **B**), if they are of the same order and if a_{ij} = b_{ij} (i = 1, 2, ..., Z; j = 1, 2, ..., S).

Definition (Summation)

The summation (and subtraction) of two matrices is elementwise and requires that the two matrices are of identical order:

$$\mathbf{A} + \mathbf{B} = \begin{bmatrix} a_{11} + b_{11} & a_{12} + b_{12} & \cdots & a_{15} + b_{15} \\ a_{21} + b_{21} & a_{22} + b_{22} & \cdots & a_{25} + b_{25} \\ \vdots & \vdots & \ddots & \vdots \\ a_{Z1} + b_{Z1} & a_{Z2} + b_{Z2} & \cdots & a_{Z5} + b_{Z5} \end{bmatrix}$$

- 9. Matrix Algebra
 - 9.2. Computing with Matrices

Rule

$$\mathbf{A} + \mathbf{0} = \mathbf{A}$$
$$\mathbf{A} + \mathbf{B} = \mathbf{B} + \mathbf{A}$$
$$\mathbf{A}' + \mathbf{B}' = (\mathbf{A} + \mathbf{B})'$$

- Analogous rules apply to the subtraction of matrices.
- Also three matrices **A**, **B**, and **C** of the same order can be added. Furthermore,

$$(\mathbf{A} + \mathbf{B}) + \mathbf{C} = \mathbf{A} + (\mathbf{B} + \mathbf{C})$$

9. Matrix Algebra

9.2. Computing with Matrices

Definition (Scalar Multiplication)

In a scalar multiplication each element a_{ij} of a matrix **A** is multiplied by the scalar λ :

	λa_{11}	λa_{12}	•••	λa_{1S}
	λa_{21}	λa_{22}	• • •	λa_{25}
$\lambda \mathbf{A} = \mathbf{A} \lambda =$	•	÷	·	÷
	λa_{Z1}	λa_{Z2}	• • •	λa _{ZS}

- 9. Matrix Algebra
 - 9.2. Computing with Matrices

Example

The following matrix is given:

$$\mathbf{A} = egin{bmatrix} 4 & 3 \ 1 & 2 \end{bmatrix}$$

A scalar multiplication by $\lambda=7$ yields

$$\mathbf{7A} = \begin{bmatrix} 7 \cdot 4 & 7 \cdot 3 \\ 7 \cdot 1 & 7 \cdot 2 \end{bmatrix} = \begin{bmatrix} 28 & 21 \\ 7 & 14 \end{bmatrix}$$

The scalar multiplication A7 gives the same result.

9. Matrix Algebra

└ 9.2. Computing with Matrices

Example

The following matrices are given:

$$\mathbf{A} = \begin{bmatrix} 4 & 3 \\ 1 & 2 \end{bmatrix} \qquad \mathbf{B} = \begin{bmatrix} -1 & 2 \\ 4 & 4 \end{bmatrix} \qquad \mathbf{C} = \begin{bmatrix} 1 & 0 \\ 0 & 1 \end{bmatrix}$$
Computing
$$\mathbf{A} - \mathbf{B}' + 2\mathbf{C}$$

gives

$$\begin{bmatrix} 4 & 3 \\ 1 & 2 \end{bmatrix} - \begin{bmatrix} -1 & 4 \\ 2 & 4 \end{bmatrix} + \begin{bmatrix} 2 & 0 \\ 0 & 2 \end{bmatrix} = \begin{bmatrix} 7 & -1 \\ -1 & 0 \end{bmatrix}$$

9.2. Computing with Matrices

Definition (Inner Product)

The *inner product* of the row vector \mathbf{a}' and the column vector \mathbf{b} (each with Z elements) is:

$$\mathbf{a'b} = a_1b_1 + a_2b_2 + ... + a_Zb_Z = \sum_{i=1}^Z a_ib_i$$

- The result of an inner product is always a scalar.
- The mechanics of calculation: Suppose that Z = 3. Then

9. Matrix Algebra

└ 9.2. Computing with Matrices

Example

The following vectors are given:

$$\mathbf{c} = \begin{bmatrix} 4\\ -2\\ 3 \end{bmatrix} \qquad \mathbf{d} = \begin{bmatrix} 1\\ 2\\ 2 \end{bmatrix}$$

Computing $\boldsymbol{c}'\boldsymbol{d}$ gives

$$\begin{array}{c}
\mathbf{c'd} & 1 \\
2 \\
4 & -2 & 3 \\
\end{array} \quad 4 \cdot 1 + (-2) \cdot 2 + 3 \cdot 2 = 6
\end{array}$$

Mathematics for Economists 9. Matrix Algebra 9.2. Computing with Matrices

• The *multiplication of matrices* requires that the number of columns of the first matrix is identical to the number of rows of the second matrix.

Let

$$\mathbf{A} = \begin{bmatrix} a_{11} & a_{12} \\ a_{21} & a_{22} \end{bmatrix} \\ \mathbf{B} = \begin{bmatrix} b_{11} & b_{12} & b_{13} \\ b_{21} & b_{22} & b_{23} \end{bmatrix}$$

and

$$C = AB$$

9.2. Computing with Matrices

Definition

The element c_{ij} of matrix $\mathbf{C} = \mathbf{AB}$ is the inner product of row *i* of matrix \mathbf{A} and column *j* of matrix \mathbf{B} :

			В			b_{11}	b_{12}	b_{13}	
						<i>b</i> ₂₁	<i>b</i> ₂₂	<i>b</i> ₂₃	_
				a_{11}	a ₁₂	<i>c</i> ₁₁	c_{12}	<i>c</i> ₁₃	
	Α		С	a 21	a 22	<i>c</i> ₂₁	<i>c</i> ₂₂	<i>c</i> ₂₃	
				b_{11}			b_{12}		<i>b</i> ₁₃
				b_{21}			<i>b</i> ₂₂		<i>b</i> ₂₃
_	a ₁₁	a 12	a ₁₂ a ₁₁ b		₁₁ b ₁₁ +a ₁₂ b ₂₁		a ₁₁ b ₁₂ +a ₁₂ b ₂₂		a ₁₁ b ₁₃ +a ₁₂ b ₂₃
	a 21	a 22	a ₂₁ b ₁₁ +a ₂₂ b ₂₁			a ₂₁ b ₁₂ +a ₂₂ b ₂₂			a ₂₁ b ₁₃ +a ₂₂ b ₂₃

- 9. Matrix Algebra
 - └─ 9.2. Computing with Matrices

Example

The following two matrices are given:

$$\mathbf{A} = egin{bmatrix} 1 & 3 & 2 \ 5 & 6 & 7 \end{bmatrix} \qquad \mathbf{B} = egin{bmatrix} 4 & 7 \ 5 & 8 \ 6 & 9 \end{bmatrix}$$

Calculating $\mathbf{C} = \mathbf{AB}$ gives the following (2×2) -matrix:

58 69	
6 9	
1 3 2 31 49	
5 6 7 92 146	5

- 9. Matrix Algebra
 - └ 9.2. Computing with Matrices

Example

Again, the following two vectors (matrices) are given:

$$\mathbf{c} = \begin{bmatrix} 4\\ -2\\ 3 \end{bmatrix} \qquad \mathbf{d} = \begin{bmatrix} 1\\ 2\\ 2 \end{bmatrix}$$

In a previous example **c**'**d** was computed. Now **cd**' is computed:

- The sequence of multiplication is important.
- Right-sided multiplication of matrix **A** by matrix **B** yields **AB** (if the matrices are of coherent orders).
- Left-sided multiplication of matrix **A** by matrix **B** yields **BA** (if the matrices are of coherent orders).
- In general,

$$AB \neq BA$$

- 9. Matrix Algebra
 - 9.2. Computing with Matrices

Example

The following two matrices are given:

$$\mathbf{A} = \begin{bmatrix} 1 & 3 \\ 5 & 6 \end{bmatrix} \qquad \mathbf{B} = \begin{bmatrix} 1 & 0 \\ 1 & 2 \end{bmatrix}$$

Calculating C=AB and D=BA gives the following (2 \times 2)-matrices:

	С		1	•	D		1	•
			1	2			5	6
-			4				1	
	5	6	11	12	1	2	11	15

- └ 9. Matrix Algebra
 - └ 9.2. Computing with Matrices

Rule

Consider a $(Z \times S)$ -matrix **A**. Then

- 9. Matrix Algebra
 - 9.2. Computing with Matrices

Example

The following three matrices are given:

$$\mathbf{A} = \begin{bmatrix} 1 & 3 \\ 5 & 6 \end{bmatrix} \qquad \mathbf{I}_2 = \begin{bmatrix} 1 & 0 \\ 0 & 1 \end{bmatrix} \qquad \mathbf{0}_2 = \begin{bmatrix} 0 & 0 \\ 0 & 0 \end{bmatrix}$$

Calculating $\bm{C}=\bm{A}\bm{I}_2$ and $\bm{D}=\bm{0}_2\bm{A}$ gives the following $(2\times2)\text{-matrices:}$

	С		1	•	E)		1	3
			0	1				5	
-		3			C		0	0 0	0
	5	6	5	6	C)	0	0	0

- 9. Matrix Algebra
 - 9.2. Computing with Matrices

Rule

If for the matrices $\boldsymbol{\mathsf{A}},\,\boldsymbol{\mathsf{B}},\,\boldsymbol{\mathsf{C}},\,\text{and }\,\boldsymbol{\mathsf{D}}$ the respective computations are admissable, then

(AB) C	=	A(BC)
$(\mathbf{A} + \mathbf{B}) \mathbf{C}$	=	AC + BC
$\mathbf{A}\left(\mathbf{B}+\mathbf{C} ight)$	=	AB + AC
$(\mathbf{A} + \mathbf{B}) (\mathbf{C} + \mathbf{D})$	=	$\mathbf{AC} + \mathbf{AD} + \mathbf{BC} + \mathbf{BD}$
$(\mathbf{AB})'$	=	B'A'
(ABC)'	=	C'B'A'

- 9. Matrix Algebra
 - 9.2. Computing with Matrices

Rule

Let λ denote a scalar. Then,

$\lambda \mathbf{A}\mathbf{B} = \mathbf{A}\lambda \mathbf{B} = \mathbf{A}\mathbf{B}\lambda$

Definition (Idempotent Matrix)

A quadratic matrix **A** for which

 $\mathbf{A}\mathbf{A} = \mathbf{A}\mathbf{A}$

is denoted as *idempotent*.

• The identity matrix **I**_Z is an example for an idempotent matrix.

- 9. Matrix Algebra
 - └ 9.2. Computing with Matrices

Example

The multiplication $\mathbf{I}_2 \mathbf{I}_2$ gives the following result:

$$\begin{array}{cccc} & 1 & 0 \\ & 0 & 1 \\ \hline 1 & 0 & 1 & 0 \\ 0 & 1 & 0 & 1 \end{array}$$

9.3 Rank of a Matrix

• Let $\lambda_1, \lambda_2, ..., \lambda_S$ denote real numbers.

Definition (Linear Dependence)

The vectors $\mathbf{a}_1, \mathbf{a}_2, ..., \mathbf{a}_S$ are linearly dependent, when

 $\lambda_1 \mathbf{a}_1 + \lambda_2 \mathbf{a}_2 + ... + \lambda_S \mathbf{a}_S = \mathbf{o}$, where at least one $\lambda_i \neq 0$

Otherwise, the vectors are linearly independent.

└ 9.3. Rank of a Matrix

Example

The row vectors and also the column vectors of the matrix

$$\mathbf{A} = \begin{bmatrix} 4 & 0 & 2 \\ 0 & -2 & -1 \\ 0 & 2 & 1 \end{bmatrix}$$

are linearly dependent. The second row is proportional to the third one. More formally: multiplying the row vectors by $\lambda_1 = 0$, $\lambda_2 = 1$, and $\lambda_3 = 1$ yields

$$0 \cdot \begin{bmatrix} 4 \\ 0 \\ 2 \end{bmatrix} + 1 \cdot \begin{bmatrix} 0 \\ -2 \\ -1 \end{bmatrix} + 1 \cdot \begin{bmatrix} 0 \\ 2 \\ 1 \end{bmatrix} = \begin{bmatrix} 0 \\ 0 \\ 0 \end{bmatrix}$$

9.3. Rank of a Matrix

Example (continued)

The column vectors are linearly dependent, because multiplying them by $\lambda_1 = 1$, $\lambda_2 = 1$, and $\lambda_3 = -2$ yields

$$1 \cdot \begin{bmatrix} 4\\0\\0 \end{bmatrix} + 1 \cdot \begin{bmatrix} 0\\-2\\2 \end{bmatrix} - 2 \cdot \begin{bmatrix} 2\\-1\\1 \end{bmatrix} = \begin{bmatrix} 0\\0\\0 \end{bmatrix}$$

• This is a more general result: If the row vectors of a quadratic matrix are linearly dependent, then this is true also for its column vectors, and vice versa.

Mathematics for Economists					
9. Matrix Algebra					
└ 9.3. Rank of a Matrix					

- The *column rank* of a matrix **A** is the *maximum* number of *linearly independent* columns.
- The *row rank* of a matrix **A** is the *maximum* number of *linearly independent* rows.
- Column rank and row rank are always identical.
- Therefore, one simply speaks of *the rank* of matrix **A**: rank(**A**):

Rule

$\mathsf{rank}(\mathbf{A}) \leq \min(Z,S)$

• If

$$rank(\mathbf{A}) = min(Z, S)$$

then the matrix has full rank.

9.3. Rank of a Matrix

Rule

$$rank(A') = rank(A)$$

 $rank(A'A) = rank(AA') = rank(A)$
 $rank(I_Z) = Z$

Definition (Regular and Singular)

A quadratic matrix with full rank is denoted as a *regular matrix*. If the quadratic matrix does not have full rank it is a *singular matrix*.

9. Matrix Algebra

└- 9.4. Definite and Semidefinite Matrices

9.4 Definite and Semidefinite Matrices

Which of the two matrices

$$\mathbf{B} = \left[\begin{array}{cc} 4 & 0 \\ 3 & 4 \end{array} \right] \quad \text{ and } \quad \mathbf{C} = \left[\begin{array}{cc} 2 & 3 \\ 0 & 3 \end{array} \right]$$

has a "larger value"?

• The difference between the two matrices is

$$\mathbf{A} = \mathbf{B} - \mathbf{C} = \begin{bmatrix} 2 & -3 \\ 3 & 1 \end{bmatrix}$$
(102)

• Therefore, no definite answer seems possible.

9. Matrix Algebra

└─ 9.4. Definite and Semidefinite Matrices

• A general form of weighting of matrix **A** is the quadratic form

$$\mathbf{b}'\mathbf{A}\mathbf{b} = [b_1 \ b_2] \begin{bmatrix} 2 & -3 \\ 3 & 1 \end{bmatrix} \begin{bmatrix} b_1 \\ b_2 \end{bmatrix} \\
 = \begin{bmatrix} 2b_1 + 3b_2 & -3b_1 + b_2 \end{bmatrix} \begin{bmatrix} b_1 \\ b_2 \end{bmatrix} \\
 = (2b_1 + 3b_2)b_1 + (-3b_1 + b_2)b_2 \\
 = 2b_1b_1 + b_2b_2 + 3b_2b_1 - 3b_1b_2 \quad (103) \\
 = 2b_1b_1 + b_2b_2 \quad (104)$$

(103) shows that each element a_{ij} of matrix **A** receives a weight. For example element $a_{21}(=3)$ is weighted by b_2b_1 .

9.4. Definite and Semidefinite Matrices

- In the numerical example (102), the weighted sum (103) simplifies to expression (104).
- This expression is for all arbitrary values of b_1 and b_2 always positive (except for $b_1 = b_2 = 0$).
- In other words, regardless of the values of b_1 and b_2 , the quadratic form **b**'**Ab** yields for the numerical example (102), that is, for the weighted sum (103), always a positive number.
- Therefore, matrix **A** is considered as "positive" and, in comparing matrices **B** and **C**, matrix **B** is considered as "larger" than **C**.

- 9. Matrix Algebra
 - 9.4. Definite and Semidefinite Matrices
 - For some general quadratic $(S \times S)$ -matrix **A**, the following definition can be given:

Definition

The quadratic form of the quadratic $(S \times S)$ -matrix **A** is

$$\mathbf{b}'\mathbf{A}\mathbf{b} = \sum_{i=1}^{S} \sum_{j=1}^{S} a_{ij} b_i b_j$$
(105)

where $\mathbf{b}' = [b_1 \ b_2 \ ... \ b_S].$

• Equation (105) is obtained from:

└ 9. Matrix Algebra

└ 9.4. Definite and Semidefinite Matrices

$$\mathbf{b}' \mathbf{A} \mathbf{b} = \begin{bmatrix} b_1 & b_2 & \cdots & b_S \end{bmatrix} \begin{bmatrix} a_{11}b_1 + a_{12}b_2 + \dots + a_{1S}b_S \\ a_{21}b_1 + a_{22}b_2 + \dots + a_{2S}b_S \\ \vdots \\ a_{51}b_1 + a_{52}b_2 + \dots + a_{5S}b_S \end{bmatrix}$$

$$= b_1(a_{11}b_1 + a_{12}b_2 + \dots + a_{1S}b_S) \\ + b_2(a_{21}b_1 + a_{22}b_2 + \dots + a_{2S}b_S) \\ \vdots \\ + b_5(a_{51}b_1 + a_{52}b_2 + \dots + a_{5S}b_S) \\ = \sum_{i=1}^{S} b_i(a_{i1}b_1 + a_{i2}b_2 + \dots + a_{iS}b_S) \\ = \sum_{i=1}^{S} b_i(a_{i1}b_1 + a_{i2}b_2 + \dots + a_{iS}b_S) \\ = \sum_{i=1}^{S} b_i \sum_{j=1}^{S} a_{ij}b_j = \sum_{i=1}^{S} \sum_{j=1}^{S} a_{ij}b_ib_j .$$

350 / 382

└ 9. Matrix Algebra

└ 9.4. Definite and Semidefinite Matrices

Definition (Definiteness)

lf

b ′ Ab >	0,	matrix A is called <i>positive definite</i>
b ′ Ab <	0,	matrix A is called <i>negative definite</i>

lf

b′Ab	\geq	0,	matrix A positive semidefinite
b′Ab	\leq	0,	matrix A negative semidefinite

- 9. Matrix Algebra
 - 9.4. Definite and Semidefinite Matrices

Rules

• Let **A** be an arbitrary $(Z \times S)$ -matrix with rank $(\mathbf{A}) = S$:

A'A is always positive definite

• For every positive definite $(S \times S)$ -matrix **C**:

 $\mathsf{rank}(\mathbf{C}) = S$

└ 9.5. Differentiation and Gradient

9.5 Differentiation and Gradient

- Let $\mathbf{a}' = [a_1 \ a_2 \ \dots \ a_S]$ be a row vector with S elements and let $\mathbf{b} = [b_1 \ b_2 \ \dots \ b_S]'$ be a column vector with S elements.
- Their inner product is

$$\mathbf{a'b} = a_1b_1 + a_2b_2 + ... + a_Sb_S = \sum_{i=1}^S a_ib_i$$

• The inner product's partial derivative with respect to b_1 is

$$\frac{\partial(\mathbf{a}'\mathbf{b})}{\partial b_1} = \mathbf{a}_1$$

Correspondingly,

$$\frac{\partial(\mathbf{a}'\mathbf{b})}{\partial b_S} = \mathbf{a}_S$$

└ 9.5. Differentiation and Gradient

Definition (Gradient)

The *gradient* collects all partial derivatives in a single column vector:

$$\frac{\partial(\mathbf{a}'\mathbf{b})}{\partial\mathbf{b}} = \begin{bmatrix} \frac{\partial(\mathbf{a}'\mathbf{b})/\partial b_1}{\partial(\mathbf{a}'\mathbf{b})/\partial b_2} \\ \vdots \\ \frac{\partial(\mathbf{a}'\mathbf{b})}{\partial b_5} \end{bmatrix} = \begin{bmatrix} \mathbf{a}_1 \\ \mathbf{a}_2 \\ \vdots \\ \mathbf{a}_5 \end{bmatrix} = \mathbf{a}$$

• Since

$$\mathbf{a}'\mathbf{b} = \mathbf{b}'\mathbf{a}$$
 $rac{\partial (\mathbf{b}'\mathbf{a})}{\partial \mathbf{b}} = \mathbf{a}$

one obtains

9. Matrix Algebra

└─ 9.5. Differentiation and Gradient

Consider the row vector b' = [b₁ b₂ ... b_S] and the symmetric (S × S)-matrix A. The partial derivative of the quadratic form b'Ab with respect to b₁ is

$$\frac{\partial (\mathbf{b}'\mathbf{A}\mathbf{b})}{\partial b_1} = (a_{11}b_1 + a_{12}b_2 + \ldots + a_{15}b_5) + b_1a_{11} + b_2a_{21} + \ldots + b_5a_{51}$$
$$= 2a_{11}b_1 + (a_{21} + a_{12})b_2 + \ldots + (a_{51} + a_{15})b_5$$

• Since **A** is symmetric, we have $a_{ij} = a_{ji}$, and therefore

$$\frac{\partial (\mathbf{b}' \mathbf{A} \mathbf{b})}{\partial b_1} = 2a_{11}b_1 + 2a_{12}b_2 + \dots + 2a_{1S}b_S$$
$$= 2\sum_{i=1}^S a_{1i}b_i$$

Mathematics for Economists 9. Matrix Algebra └ 9.5. Differentiation and Gradient

_

• Analogous results one obtains for b_2 , b_3 etc., resulting in the gradient

$$\frac{\partial(\mathbf{b}'\mathbf{A}\mathbf{b})}{\partial\mathbf{b}} = 2 \begin{bmatrix} \sum_{i=1}^{S} a_{1i}b_i \\ \sum_{i=1}^{S} a_{2i}b_i \\ \vdots \\ \sum_{i=1}^{S} a_{5i}b_i \end{bmatrix}$$
$$= 2 \begin{bmatrix} a_{11} & a_{12} & \cdots & a_{1S} \\ a_{21} & a_{22} & \cdots & a_{2S} \\ \vdots & \vdots & \ddots & \vdots \\ a_{51} & a_{52} & \cdots & a_{5S} \end{bmatrix} \begin{bmatrix} b_1 \\ b_2 \\ \vdots \\ b_5 \end{bmatrix}$$
$$= 2\mathbf{A}\mathbf{b}$$

- 9. Matrix Algebra
 - └─ 9.5. Differentiation and Gradient

Example

Consider the quadratic form of the symmetric Matrix A:

$$\mathbf{b'Ab} = \begin{bmatrix} b_1 & b_2 \end{bmatrix} \begin{bmatrix} 2 & 3 \\ 3 & 1 \end{bmatrix} \begin{bmatrix} b_1 \\ b_2 \end{bmatrix}$$
$$= 2b_1b_1 + b_2b_2 + 3b_2b_1 + 3b_1b_2$$
$$= 2b_1b_1 + b_2b_2 + 6b_1b_2$$

The first order partial derivatives with respect to b_1 and b_2 are

$$\frac{\partial (\mathbf{b}' \mathbf{A} \mathbf{b})}{\partial b_1} = 4b_1 + 6b_2$$
$$\frac{\partial (\mathbf{b}' \mathbf{A} \mathbf{b})}{\partial b_2} = 2b_2 + 6b_1 = 6b_1 + 2b_2$$

9. Matrix Algebra

ightarrow 9.5. Differentiation and Gradient

Example (continued)

Therefore, the gradient is

$$\frac{\partial (\mathbf{b}'\mathbf{A}\mathbf{b})}{\partial \mathbf{b}} = \begin{bmatrix} 4b_1 + 6b_2\\ 6b_1 + 2b_2 \end{bmatrix} = \begin{bmatrix} 4 & 6\\ 6 & 2 \end{bmatrix} \begin{bmatrix} b_1\\ b_2 \end{bmatrix}$$
$$= 2\begin{bmatrix} 2 & 3\\ 3 & 1 \end{bmatrix} \begin{bmatrix} b_1\\ b_2 \end{bmatrix} = 2\mathbf{A}\mathbf{b}$$

9.6. Evaluation of Determinants

9.6 Evaluation of Determinants

- Determinants are useful for solving systems of linear equations.
- Furthermore, they are widely applied in econometrics.

Definition (Determinant)

The determinant of the (2×2) -matrix

$$oldsymbol{\mathsf{A}} = \left[egin{array}{cc} oldsymbol{\mathsf{a}}_{11} & oldsymbol{\mathsf{a}}_{12} \ oldsymbol{\mathsf{a}}_{21} & oldsymbol{\mathsf{a}}_{22} \end{array}
ight]$$

is denoted by $|\mathbf{A}|$. It is obtained by subtracting the product of the off-diagonal elements from the product of the main diagonal elements:

$$|{f A}|={\it a}_{11}{\it a}_{22}-{\it a}_{21}{\it a}_{12}$$

- 9. Matrix Algebra
 - 9.6. Evaluation of Determinants

Example

The determinant of the matrix

$$\mathbf{G} = \begin{bmatrix} 4 & 3 \\ 2 & 1 \end{bmatrix} \quad \text{is} \quad |\mathbf{G}| = \begin{vmatrix} 4 & 3 \\ 2 & 1 \end{vmatrix} = 4 \cdot 1 - 2 \cdot 3 = -2$$

• To see the usefulness of determinants, consider the following system of linear equations:

$$a_{11}x_1 + a_{12}x_2 = b_1 \tag{106}$$

$$a_{21}x_1 + a_{22}x_2 = b_2 \tag{107}$$

• The associated coefficient matrix is

$$\mathbf{A} = \begin{bmatrix} a_{11} & a_{12} \\ a_{21} & a_{22} \end{bmatrix}$$

 Solving this system by one of the various standard methods yields

$$x_{1} = \frac{b_{1}a_{22} - b_{2}a_{12}}{a_{11}a_{22} - a_{21}a_{12}} = \frac{\begin{vmatrix} b_{1} & a_{12} \\ b_{2} & a_{22} \end{vmatrix}}{|\mathbf{A}|}$$
(108)
$$x_{2} = \frac{b_{2}a_{11} - b_{1}a_{21}}{a_{11}a_{22} - a_{21}a_{12}} = \frac{\begin{vmatrix} a_{11} & b_{1} \\ a_{12} & b_{2} \end{vmatrix}}{|\mathbf{A}|}$$
(109)

- The fractions on the right hand side of formulas (108) and (109) are ratios of two determinants.
- The formulas reveal that a solution of the system of equations (106) and (107) requires that the determinant |**A**| is nonzero.
- If $|\mathbf{A}| \neq 0$, matrix **A** is regular (has full rank), while $|\mathbf{A}| = 0$ implies that **A** is singular.

- Graphical interpretation:
 - Equations (106) and (107) represent straight lines in the x_1 - x_2 -plane.
 - The solution is the intersection of these two lines.
 - If $|\mathbf{A}| = 0$, the two lines run parallel (no solution) or are identical (infinite number of solutions).

9. Matrix Algebra

└ 9.6. Evaluation of Determinants

Example

To solve the system

$$4x_1 + 3x_2 = 6$$

 $2x_1 + x_2 = 4$

we note that

$$\mathbf{A} = \begin{bmatrix} 4 & 3 \\ 2 & 1 \end{bmatrix} \quad \text{and} \quad |\mathbf{A}| = \begin{vmatrix} 4 & 3 \\ 2 & 1 \end{vmatrix} = 4 \cdot 1 - 2 \cdot 3 = -2$$

and we exploit formulas (108) and (109):

• The determinant of the (3×3) -matrix

$$\mathbf{A} = \begin{bmatrix} a_{11} & a_{12} & a_{13} \\ a_{21} & a_{22} & a_{23} \\ a_{31} & a_{32} & a_{33} \end{bmatrix}$$

can be obtained by two alternative methods:

- rule of Sarrus,
- 2 expansion by cofactors.

• Sarrus's rule proceeds in four steps:

Expand the matrix A at its right hand side by its first two columns:

a ₁₁	a 12	a 13	a_{11}	a ₁₂ a ₂₂ a ₃₂]
a 21	a 22	a 23	a 21	a 22	
a 31	a 32	a 33	a 31	a 32	

Sum over the products of the three falling diagonals:

 $a_{11}a_{22}a_{33} + a_{12}a_{23}a_{31} + a_{13}a_{21}a_{32}$

Sum over the products of the three increasing diagonals:

Subtract the latter sum from the former sum:

$$|\mathbf{A}| = (a_{11}a_{22}a_{33} + a_{12}a_{23}a_{31} + a_{13}a_{21}a_{32}) - (a_{31}a_{22}a_{13} + a_{32}a_{23}a_{11} + a_{33}a_{21}a_{12})$$

365 / 382

- 9. Matrix Algebra
 - 9.6. Evaluation of Determinants

Example

The determinant of ${\bm B} = \left[\begin{array}{ccc} 2 & 0 & 4 \\ 2 & 1 & 0 \\ 6 & -1 & -2 \end{array} \right]$

is obtained from the expansion

$$\begin{bmatrix} 2 & 0 & 4 & 2 & 0 \\ 2 & 1 & 0 & 2 & 1 \\ 6 & -1 & -2 & 6 & -1 \end{bmatrix}$$

leading to

$$\begin{aligned} \mathbf{B}| &= [2 \cdot 1 \cdot (-2) + 0 \cdot 0 \cdot 6 + 4 \cdot 2 \cdot (-1)] \\ &- [6 \cdot 1 \cdot 4 + (-1) \cdot 0 \cdot 2 + (-2) \cdot 2 \cdot 0] \\ &= (-12) - (24) = -36 \end{aligned}$$

9. Matrix Algebra

└─ 9.6. Evaluation of Determinants

- For the method of expansion by cofactors note that an element a_{ij} of the (3×3) -matrix **A** is positioned in row *i* and column *j*.
- Deleting in **A** this row *i* and this column *j* yields a (2×2) -matrix.
- The determinant of this matrix is called the *minor* of element a_{ij} .
- The product of this minor and the factor $(-1)^{i+j}$ is called the *cofactor* of element a_{ij} and denoted by C_{ij} .
- For example, the cofactor of element a_{11} is

$$C_{11} = (-1)^{1+1} \begin{vmatrix} a_{22} & a_{23} \\ a_{32} & a_{33} \end{vmatrix} = a_{22}a_{33} - a_{32}a_{23}$$

and the cofactor of element a_{12} is

$$\mathcal{C}_{12} = (-1)^{1+2} \left| egin{array}{c} a_{21} & a_{23} \ a_{31} & a_{33} \end{array}
ight| = - \left(a_{21} a_{33} - a_{31} a_{23}
ight)$$

- The expansion by cofactors proceeds in three steps.
 - Select one row or one column of the matrix A. For example, select the first row: a₁₁, a₁₂ and a₁₃.
 - **2** Multiply each of the three elements by their cofactor. Here, this gives $a_{11}C_{11}$, $a_{12}C_{12}$ and $a_{13}C_{13}$.
 - Adding the three terms yields the determinant of matrix
 A:

$$\begin{aligned} |\mathbf{A}| &= a_{11}C_{11} + a_{12}C_{12} + a_{13}C_{13} \\ &= a_{11}\begin{vmatrix} a_{22} & a_{23} \\ a_{32} & a_{33} \end{vmatrix} - a_{12}\begin{vmatrix} a_{21} & a_{23} \\ a_{31} & a_{33} \end{vmatrix} + a_{13}\begin{vmatrix} a_{21} & a_{22} \\ a_{31} & a_{32} \end{vmatrix}$$
(110)

• If in step 1 the second column had been selected, the determinant would be obtained from

$$\begin{aligned} |\mathbf{A}| &= a_{12}C_{12} + a_{22}C_{22} + a_{32}C_{32} \\ &= -a_{12} \begin{vmatrix} a_{21} & a_{23} \\ a_{31} & a_{33} \end{vmatrix} + a_{22} \begin{vmatrix} a_{11} & a_{13} \\ a_{31} & a_{33} \end{vmatrix} - a_{32} \begin{vmatrix} a_{11} & a_{13} \\ a_{21} & a_{23} \end{vmatrix} (111) \end{aligned}$$

• Both, solutions (110) and (111) coincide with the result of the rule of Sarrus:

$$|\mathbf{A}| = (a_{11}a_{22}a_{33} + a_{12}a_{23}a_{31} + a_{13}a_{21}a_{32}) - (a_{31}a_{22}a_{13} + a_{32}a_{23}a_{11} + a_{33}a_{21}a_{12})$$

 In contrast to the rule of Sarrus, the method of expansion by cofactors can be generalized to quadratic matrices A that have a larger dimension than (3 × 3).

- 9. Matrix Algebra
 - └ 9.6. Evaluation of Determinants

Example

To obtain the determinant of

$$\mathbf{B} = \left[\begin{array}{rrr} 2 & 0 & 4 \\ 2 & 1 & 0 \\ 6 & -1 & -2 \end{array} \right]$$

the elements of the first row are multiplied by their cofactors:

$$\begin{aligned} |\mathbf{B}| &= 2 \cdot C_{11} + 0 \cdot C_{12} + 4 \cdot C_{13} \\ &= 2 \cdot \begin{vmatrix} 1 & 0 \\ -1 & -2 \end{vmatrix} - 0 \cdot \begin{vmatrix} 2 & 0 \\ 6 & -2 \end{vmatrix} + 4 \cdot \begin{vmatrix} 2 & 1 \\ 6 & -1 \end{vmatrix} \\ &= -4 - 0 - 32 = -36 \end{aligned}$$

which coincides with result obtained from the rule of Sarrus.

- 9. Matrix Algebra
 - 9.6. Evaluation of Determinants

Rules

Let **A** and **B** denote two $(Z \times Z)$ -matrices.

- If all the elements in a row (or column) of **A** are 0, then $|\mathbf{A}| = 0$.
- $|\mathbf{A}| = |\mathbf{A}'|$
- If all the elements in a single row or column of A are multiplied by some number λ, the value of the new determinant is λ |A|. Therefore, |λA| = λ^Z |A|.
- If two rows or two columns are interchanged, the value of the new determinant is - |A|.
- The value of the determinant |A| is unchanged if a multiple of one row (or one column) is added to a different row (or column) of A.
- $|\mathbf{AB}| = |\mathbf{A}| \cdot |\mathbf{B}|$, warning: $|\mathbf{A} + \mathbf{B}| \neq |\mathbf{A}| + |\mathbf{B}|$

9.7 Cramer's Rule

• Cramer's rule is a method for solving Z linear equations with Z unknown variables (x₁, x₂, ..., x_Z):

$$a_{11}x_1 + a_{12}x_2 + \dots + a_{1Z}x_Z = b_1$$

$$a_{21}x_1 + a_{22}x_2 + \dots + a_{2Z}x_Z = b_2$$

$$\vdots$$

$$a_{Z1}x_1 + a_{Z2}x_2 + \dots + a_{ZZ}x_Z = b_Z$$

372 / 382

Mathematics for Economists 9. Matrix Algebra 9.7. Cramer's Rule

• The general procedure of Cramer's rule is illustrated with respect to the following system of Z = 3 linear equations:

$$\begin{array}{rcl} a_{11}x_1 + a_{12}x_2 + a_{13}x_3 &= b_1 \\ a_{21}x_1 + a_{22}x_2 + a_{23}x_3 &= b_2 \\ a_{31}x_1 + a_{32}x_2 + a_{33}x_3 &= b_3 \end{array}$$

• This system can be expressed in matrix notation:

$$Ax = b$$

with

$$\mathbf{A} = \begin{bmatrix} a_{11} & a_{12} & a_{13} \\ a_{21} & a_{22} & a_{23} \\ a_{31} & a_{32} & a_{33} \end{bmatrix}, \quad \mathbf{x} = \begin{bmatrix} x_1 \\ x_2 \\ x_3 \end{bmatrix} \text{ and } \mathbf{b} = \begin{bmatrix} b_1 \\ b_2 \\ b_3 \end{bmatrix}$$



• The value of x_1 is obtained in four steps:

- () the determinant $|\mathbf{A}|$ is evaluated (a solution requires that $|\mathbf{A}| \neq 0$),
- **2** the first column of ${\bf A}$ is replaced by the elements in ${\bf b}$

$$\left[egin{array}{cccc} b_1 & a_{12} & a_{13} \ b_2 & a_{22} & a_{23} \ b_3 & a_{32} & a_{33} \end{array}
ight]$$

- the determinant of that modified matrix is evaluated and denoted by D₁,
- the ratio of D_1 and $|\mathbf{A}|$ gives the value of x_1 :

$$x_1 = D_1 \mid |\mathbf{A}|$$

- Replacing the second column of **A** by **b**, evaluating the determinant D_2 , and computing the fraction $D_2 / |\mathbf{A}|$ yields the value of x_2 .
- The value of x_3 is obtained in a perfectly analogous manner.

Example

The following system of linear equations must be solved:

$$2x_1 + 4x_3 = 2$$

$$2x_1 + x_2 = 0$$

$$6x_1 - x_2 - 2x_3 = 4$$

This system can be written as Ax = b, with

$$\mathbf{A} = \begin{bmatrix} 2 & 0 & 4 \\ 2 & 1 & 0 \\ 6 & -1 & -2 \end{bmatrix} \quad \mathbf{x} = \begin{bmatrix} x_1 \\ x_2 \\ x_3 \end{bmatrix} \quad \text{and} \quad \mathbf{b} = \begin{bmatrix} 2 \\ 0 \\ 4 \end{bmatrix}$$

Therefore, $|\mathbf{A}| = -36$.

9. Matrix Algebra

└ 9.7. Cramer's Rule

Example (continued)

Cramer's rule gives

$$x_{1} = \frac{\begin{vmatrix} 2 & 0 & 4 \\ 0 & 1 & 0 \\ 4 & -1 & -2 \end{vmatrix}}{-36} = \frac{(-4+0+0) - (16+0+0)}{-36} = \frac{5}{9}$$

$$x_{2} = \frac{\begin{vmatrix} 2 & 2 & 4 \\ 2 & 0 & 0 \\ 6 & 4 & -2 \\ \hline -36 \end{vmatrix}}{-36} = \frac{(0+0+32) - (0+0-8)}{-36} = -\frac{10}{9}$$

$$x_{3} = \frac{\begin{vmatrix} 2 & 0 & 2 \\ 2 & 1 & 0 \\ 6 & -1 & 4 \\ \hline -36 \end{vmatrix}}{-36} = \frac{(8+0-4) - (12+0+0)}{-36} = \frac{2}{9}$$

376 / 382

Mathematics for Economists
9. Matrix Algebra
└─ 9.7. Cramer's Rule

- Cramer's rule works also for systems with more than three linear equations. To obtain the value of x_j,
 - the determinant $|\mathbf{A}|$ is evaluated,
 - the j'th column of **A** is replaced by **b**,
 - the determinant of this modified matrix is evaluated and denoted by D_j ,
 - the fraction $D_j / |\mathbf{A}|$ yields the value of x_j .
- The fractions on the right hand side of formulas (108) and (109) are Cramer's rule for Z = 2.

9.8 Inversion

• A real number λ multiplied by its reciprocal λ^{-1} yields

$$\lambda\lambda^{-1} = \lambdarac{1}{\lambda} = 1$$

• Also for matrices something akin to a "reciprocal" exists. It is called the *inverse* of a matrix.

Definition (Inverse)

To each regular $(Z \times Z)$ -matrix **A** a matrix **A**⁻¹ exists that is characterized by the following property:

$$\mathbf{A}\mathbf{A}^{-1} = \mathbf{A}^{-1}\mathbf{A} = \mathbf{I}_Z$$

The matrix \mathbf{A}^{-1} is called the *inverse* of \mathbf{A} .

• Recall that a $(Z \times Z)$ -matrix **A** is regular if and only if $|\mathbf{A}| \neq 0$.

└ 9.8. Inversion

Example

The following two matrices are given:

$$\mathbf{A} = egin{bmatrix} 1 & 0 \ 1 & 2 \end{bmatrix} \qquad \mathbf{B} = egin{bmatrix} 1 & 0 \ -0.5 & 0.5 \end{bmatrix}$$

Calculating $\mathbf{C} = \mathbf{A}\mathbf{B}$ gives the following (2×2) -matrix:

С		1	0
		-0.5	0.5
1	0	1	0
1	2	0	1

Therefore, $\bm{C}=\bm{I}_2.$ This implies that \bm{B} is the inverse of $\bm{A}:$ $\bm{B}=\bm{A}^{-1}.$

Example (continued)

Note that reversing the order of multiplication, $\mathbf{D}=\mathbf{B}\mathbf{A},$ gives again

D		1	0
		1	2
1	0	1	0
-0.5	0.5	0	1

Therefore, **A** is the inverse of **B**: $\mathbf{A} = \mathbf{B}^{-1}$. This is a general result. If $\mathbf{B} = \mathbf{A}^{-1}$, then also $\mathbf{A} = \mathbf{B}^{-1}$, and vice versa.

9. Matrix Algebra

9.8. Inversion

Rules

- If matrix A is not regular, it does not have an inverse.
- The inverse of a regular matrix **A** is also regular.
- Furthermore,

$$\left(\mathbf{A}^{-1}
ight)^{-1}=\mathbf{A}$$

Rules

Computational rules for inverse matrices:

$$\begin{pmatrix} \mathbf{A}^{-1} \end{pmatrix}' = \begin{pmatrix} \mathbf{A}' \end{pmatrix}^{-1} (\lambda \mathbf{A})^{-1} = \lambda^{-1} \mathbf{A}^{-1}$$

As a consequence,

$$\left[\left(\mathbf{A}'\mathbf{A} \right)^{-1} \right]' = \left[\left(\mathbf{A}'\mathbf{A} \right)' \right]^{-1} = \left[\left(\mathbf{A}' \left(\mathbf{A}' \right)' \right) \right]^{-1} = \left(\mathbf{A}'\mathbf{A} \right)^{-1}$$

Mathematics for E	conomists
9. Matrix Alge	bra

9.8. Inversion

Rules

Suppose that **A**, **B**, and **C** are three arbitrary regular $(Z \times Z)$ -matrices. In such a case:

 $(AB)^{-1} = B^{-1}A^{-1}$ and $(ABC)^{-1} = C^{-1}B^{-1}A^{-1}$